# More impact with a clear strategy

Simple step-by-step approach for local initiatives with big plans

Are you involved in a (citizens') initiative in the field of sustainability and would you like to map the strategy in an easy way?

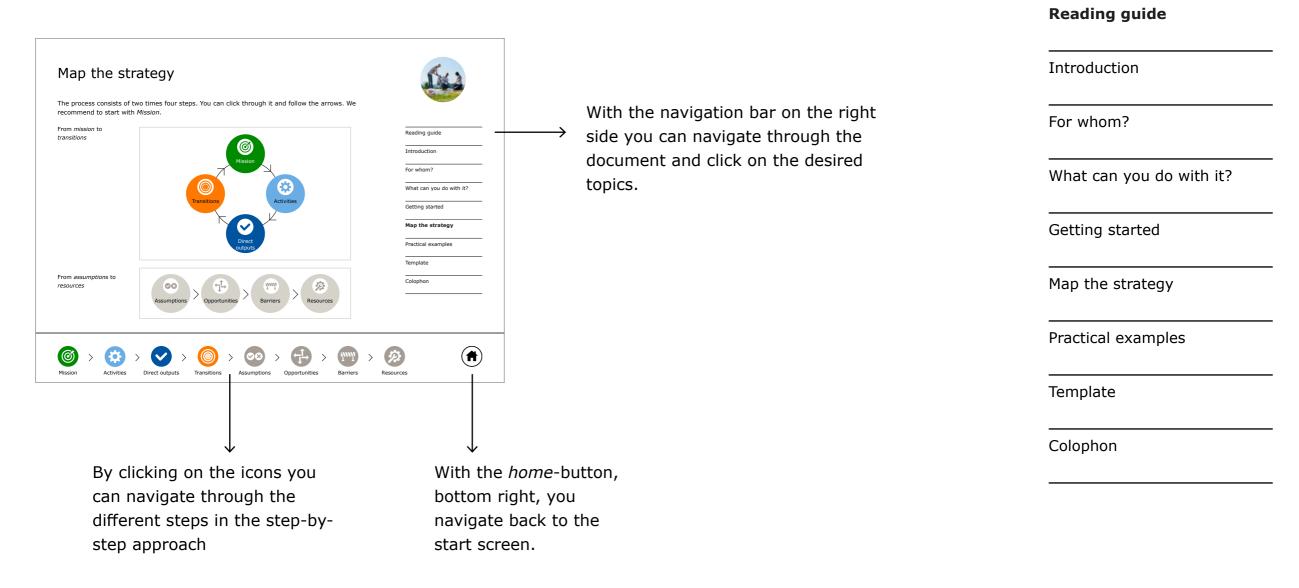
Then use our step-by-step approach including a template scheme. Step by step we guide you through the process to clarify the strategy and present it in a structured way. The result is an image that shows all elements of your strategy at a glance. This image can be used for example for a grant application or to take a next step towards growth and/or professionalization.



# Reading guide



Learn here how to navigate through the interactive pdf. Not all pdf-readers support the interactive buttons in this pdf. We therefore recommend you to open this pdf in <u>Acrobat Reader</u>.



### Introduction





First read the general information in this interactive step-bystep approach and what you can do with it. By clicking on the buttons, you can navigate through the pdf.



Take a look to the practical examples.



If you think it fits your organization, then use our <u>step-by-step</u> <u>approach</u> including the <u>template scheme</u> to map your own strategy.



Reading guide

### Introduction

For whom?

What can you do with it?

Getting started

Map the strategy

Practical examples

Template

# For whom?

For local initiatives with big plans



This step-by-step approach is meant for people who are involved in a local (citizens') initiative in the field of sustainability (or related).



This step-by-step approach is for people who would like to discuss together how they want to achieve their goal.



This step-by-step approach helps you to map your strategy in an easy way, for example for a grant application.





Reading guide

Introduction

For whom?

What can you do with it?

Getting started

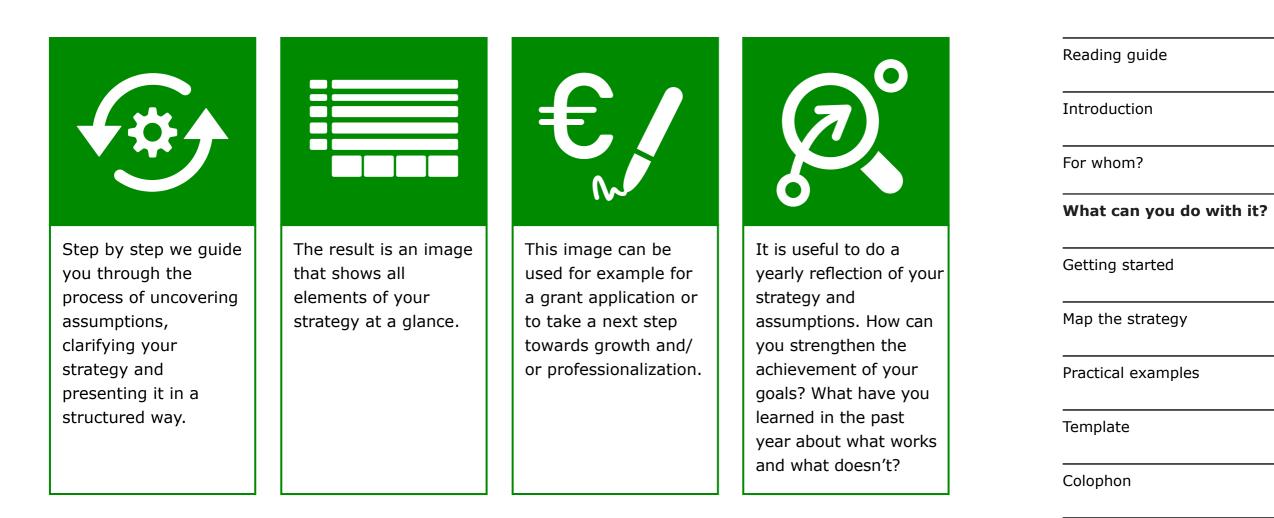
Map the strategy

Practical examples

Template

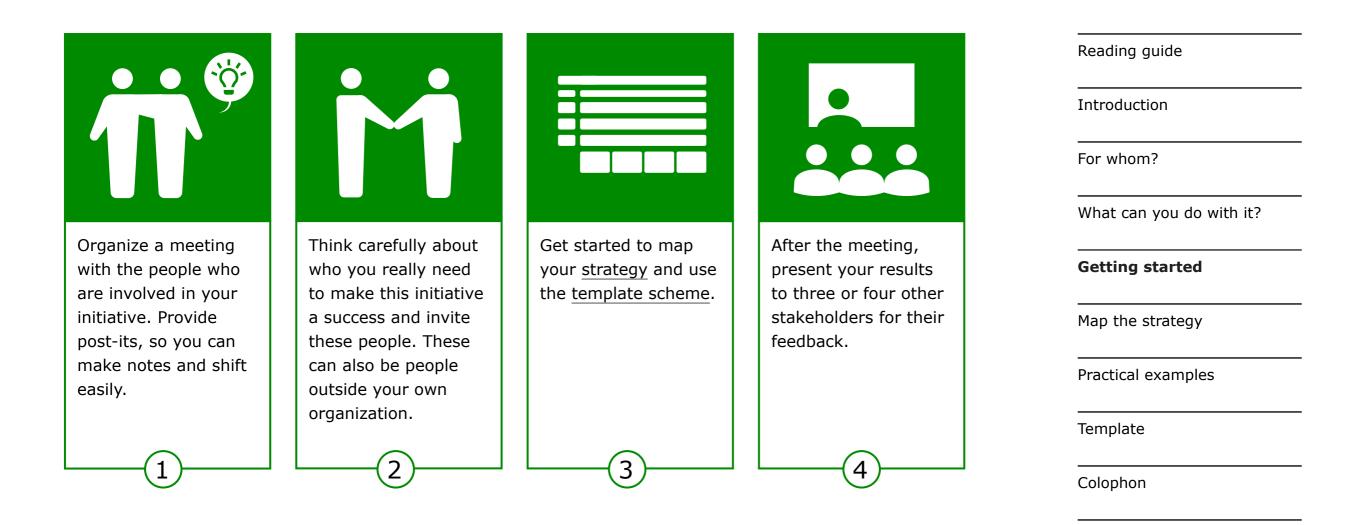
### What can you do with it?





### Getting started





# Map the strategy

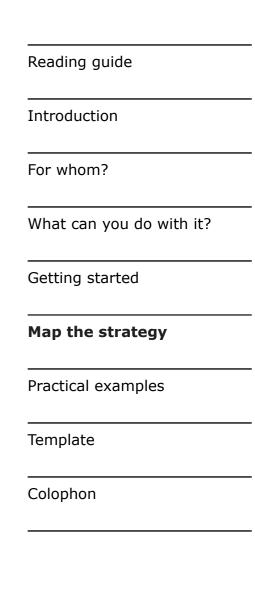
The process consists of two times four steps. You can click through it and follow the arrows. We recommend to start with Mission.

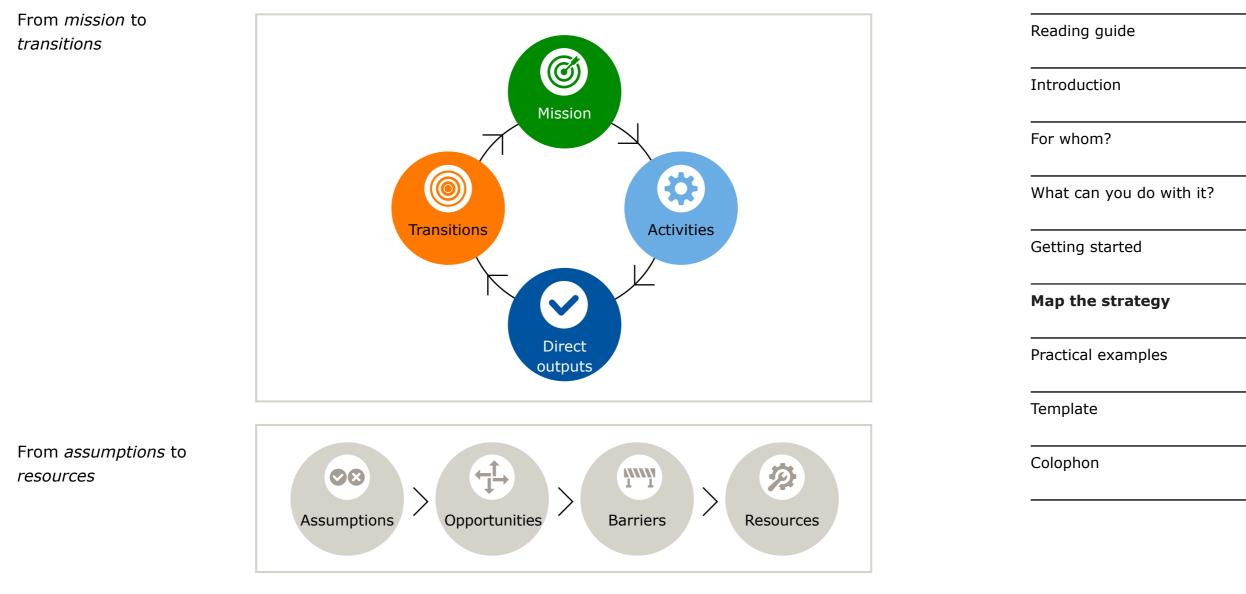
>

>

>

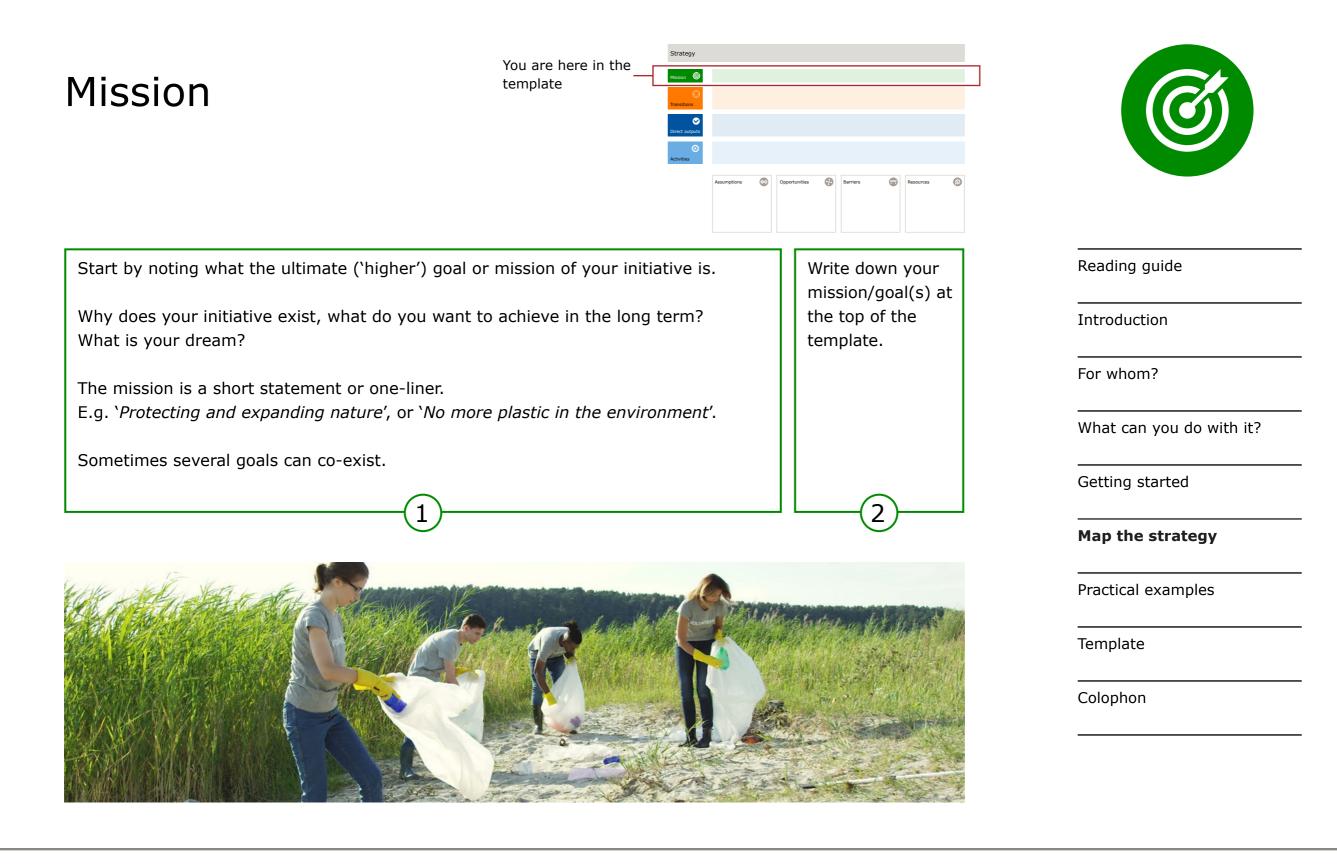
>





>

>



>

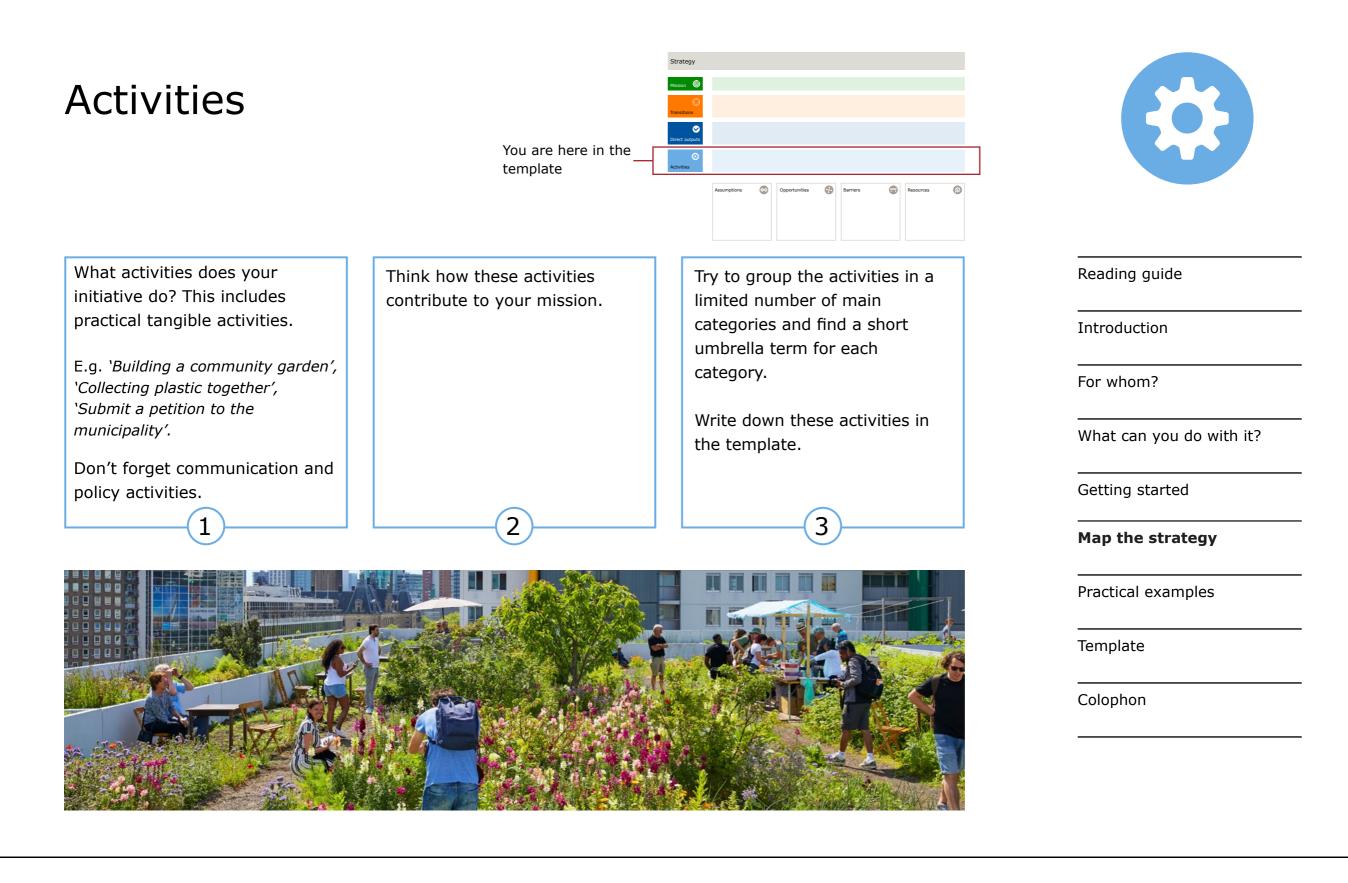
>

>

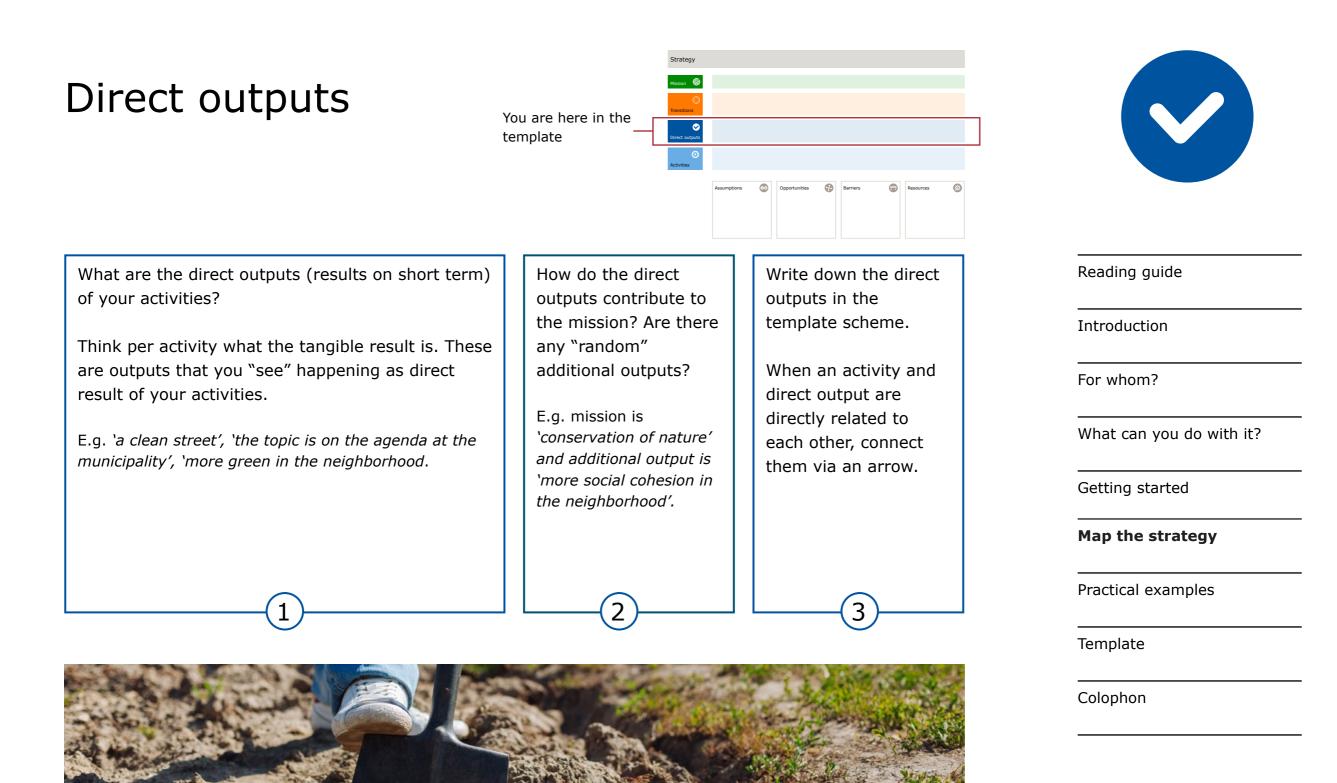
>

>

>

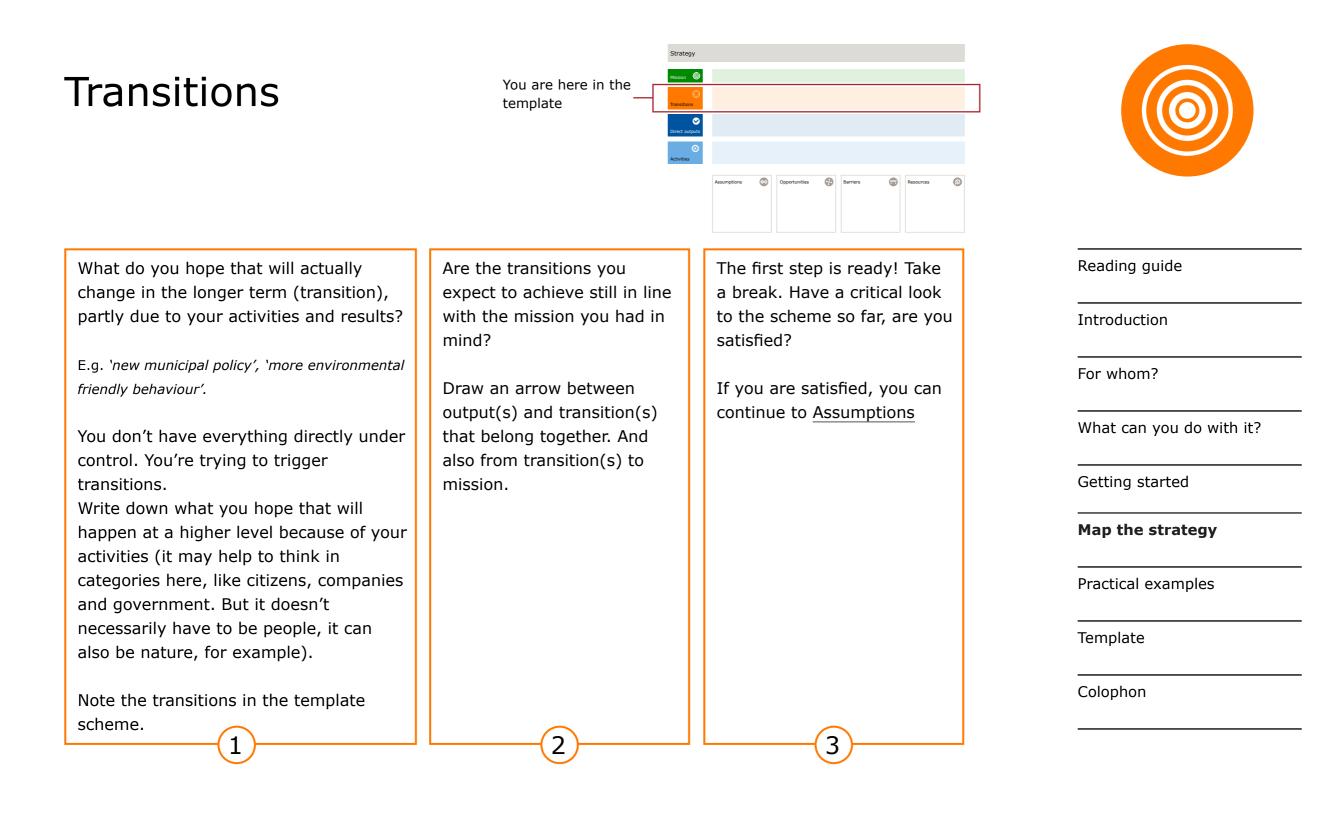


 $\rangle$   $\rangle$   $\rangle$   $\rangle$   $\rangle$ 



 $\rangle$   $\rangle$   $\rangle$   $\rangle$   $\rangle$   $\rangle$ 

 $\rightarrow$ 



>

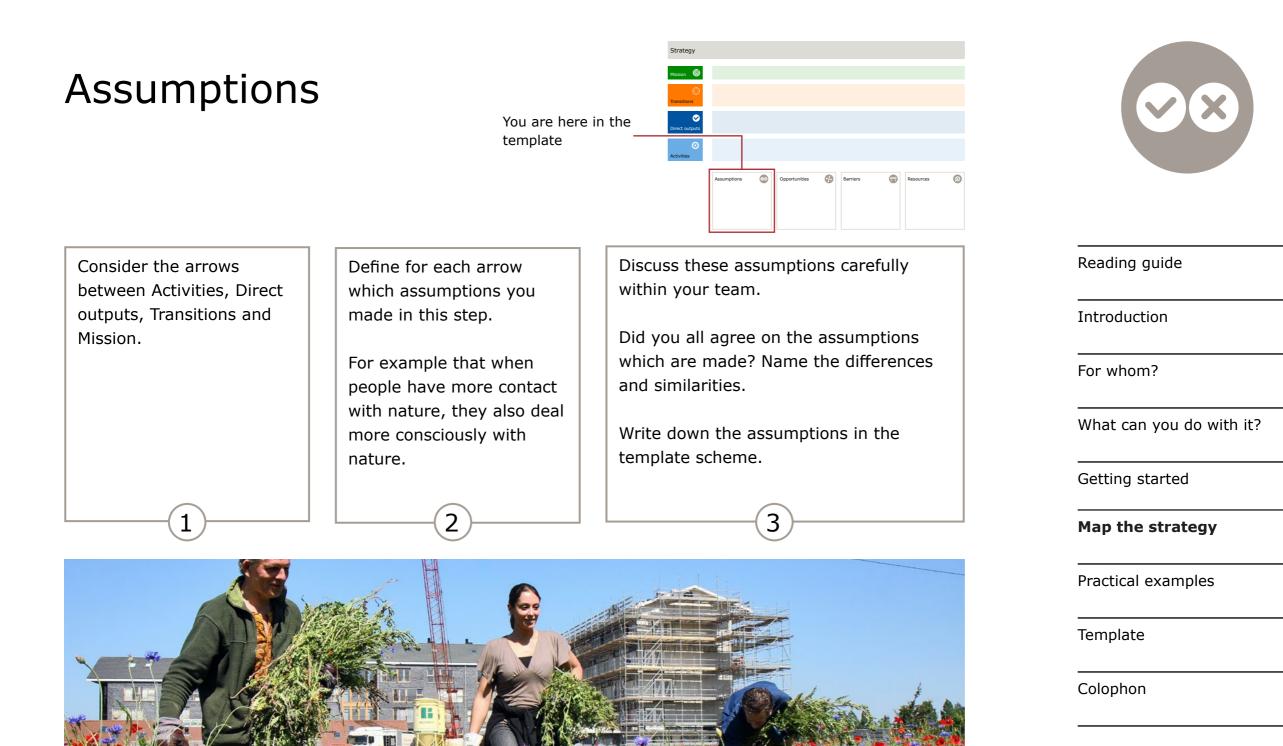
>

>

>

>

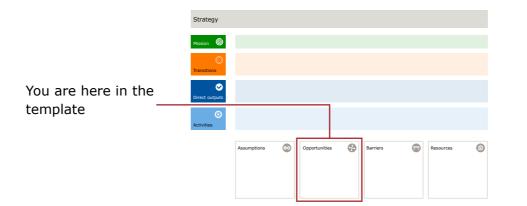
>



 $\rangle$   $\rangle$   $\rangle$   $\rangle$   $\rangle$   $\rangle$ 

 $\rangle$ 

# Opportunities



Which general developments can contribute to achieving your goals? These are opportunities.

This is about topics that you don't directly influence yourself. Consider, for example, increased media or political attention for the topic. It can be a large-scale or local development. Can you capitalize on these opportunities? If so, how could you do that and who do you need?

2

Record these opportunities in the template.





Reading guide

Introduction

For whom?

What can you do with it?

Getting started

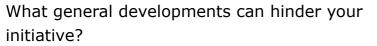
Map the strategy

Practical examples

Template



### Strategy ion 🎯 **Barriers** You are here in the **e** template 0 Barriers



This is about things that you have no control over. Think, for example, of dependence on other organizations or conflicts.

1

How do you think to handle these barriers?

Note the barriers in the template scheme.

2





Reading guide

Introduction

For whom?

What can you do with it?

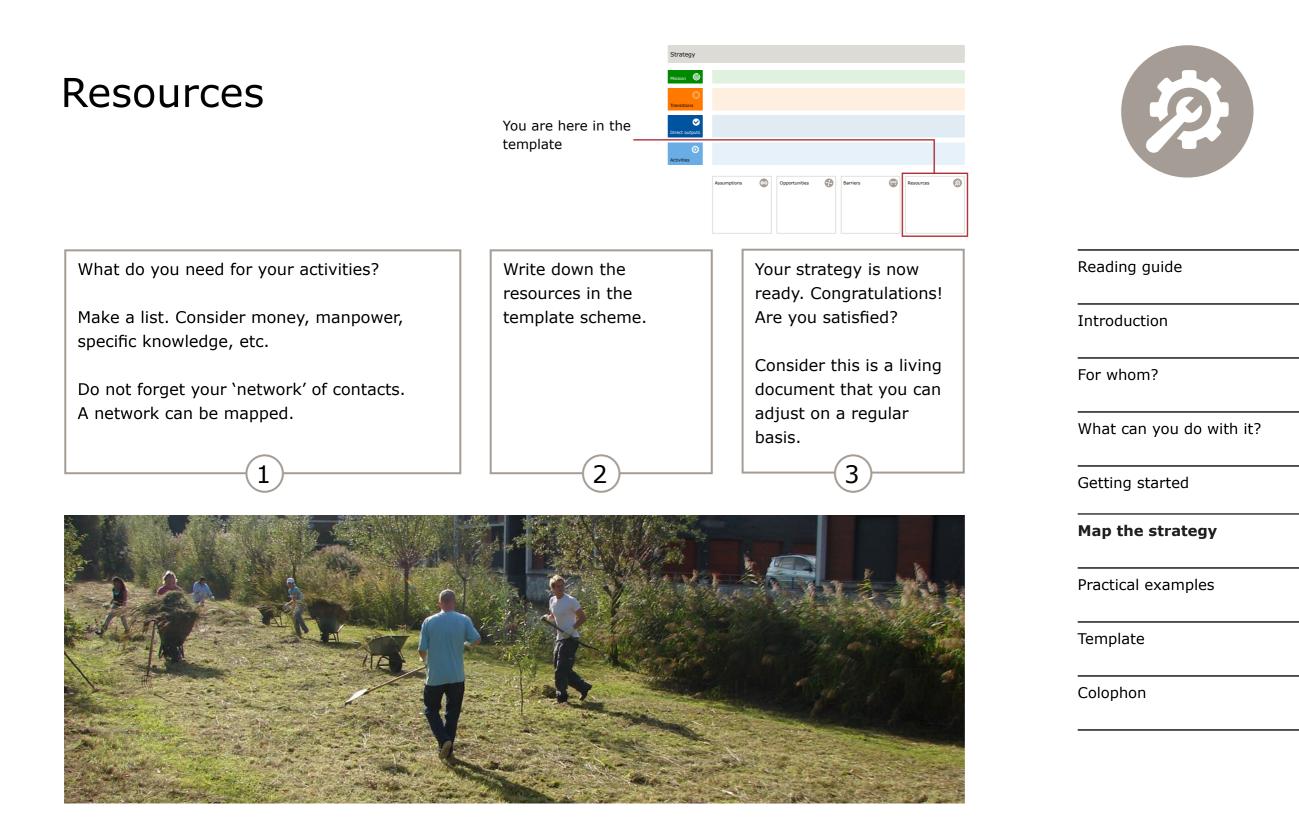
Getting started

Map the strategy

Practical examples

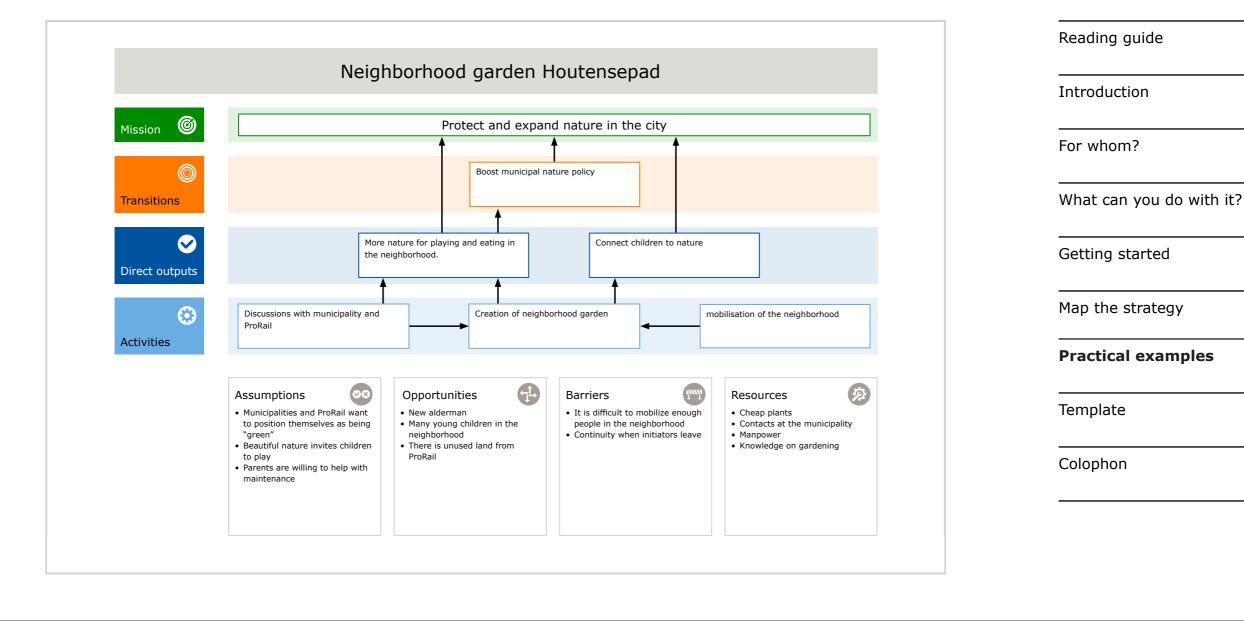
Template





# Practical examples

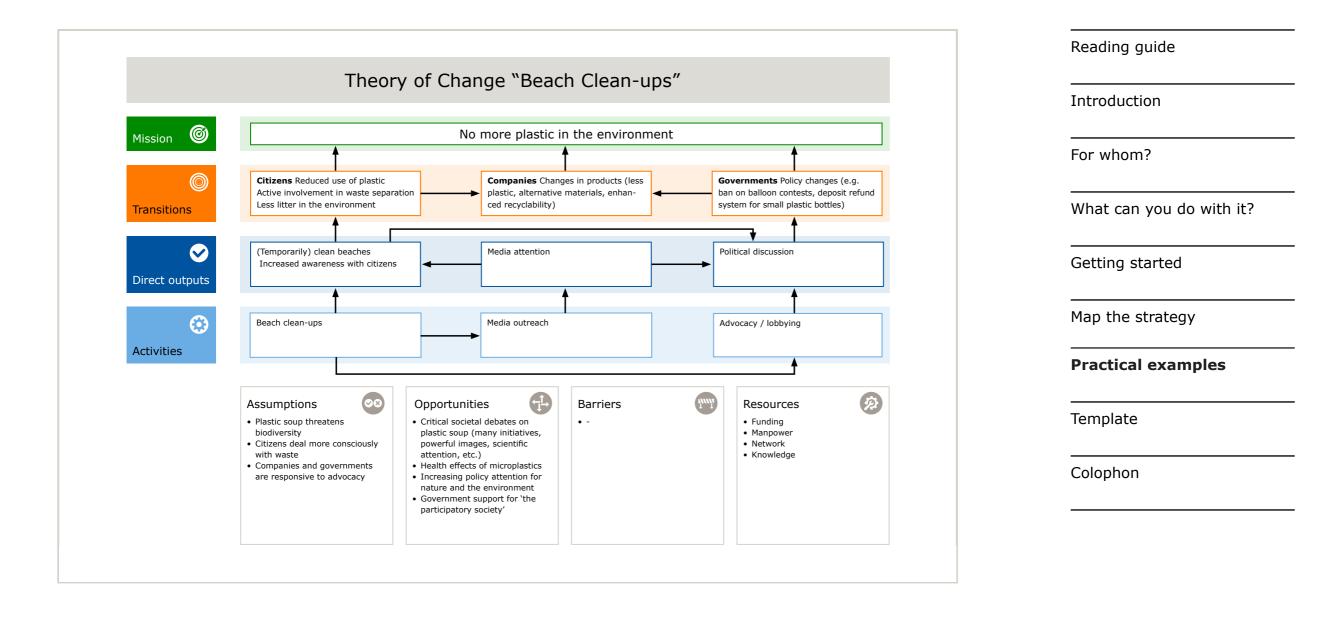
The step-by-step approach can be used for a small local initiative and for a larger regional/national initiative. We provide an example of both types.





# Practical examples

Example of a bigger regional/national initiative







Use our template to create your own strategy.

### **Explanation of the template:**

- The number of activities, direct outputs, etc. can vary per initiative.
- Also the number of opportunities, resources, etc. is not necessarily exactly three.
- The arrows can be different than in the template scheme.
- You may change them and for example multiple arrows can go to one box.
- Download here the ppt-template of the <u>step-by-step</u> approach.
- Consider once per year what the direct outputs have been of the activities, if it has contributed to the mission and what transitions have been triggered.
- Adjust your strategy if needed!

			Ti	tle					
ission 🎯		Text							
ansitions	Text		Text			Tex	đ		
✓ rect outputs	Text		Text			Te	xt		
tivities	Text		Text		Text		đ		
	Assumptions • Text		Opportunities Text	æ	Barriers • Text		Resources • Text	Ø	
	IGEN ISEARCH								



Reading guide

Introduction

For whom?

What can you do with it?

Getting started

Map the strategy

Practical examples

### Template

# Colophon



This step-by-step approach has been created by Wageningen University & Research (WUR) and funded by the Ministry of Agriculture, Nature and Food Quality. The authors are grateful for funding through the WUR Knowledge Base Programme: KB36 Biodiversity in a Nature Inclusive Society (project number KB36-005-001) – which is supported by the Ministry of Agriculture, Nature and Food Quality.

#### Authors

Ingeborg Smeding, Marie-José Smits, Arjen Buijs, Nathalie Steins, Thomas Mattijssen and Noor Visser

#### References

de Koning, S., Steins, N. A., Buijs, A. E., Smeding-Zuurendonk, I. W., Smits, M. J. W., & Mattijssen, T. J. M. (2021). <u>Kansen voor vergroten</u> <u>impact van burgerinitiatieven: Theory of Change & Tiny Forests.</u> Magazine Milieu: Vereniging van milieuprofessionals, (2), 53-56.

Buijs, A. E., de Koning, S., Mattijssen, T. J. M., Groenendijk, P.,
Schadeberg, A., Smeding, I. W., Smits, M-J., & Steins, N. A. (2021).
Burgerbetrokkenheid voor een transitie naar een natuurinclusieve samenleving: De Theory of Change van Beach Clean-up en Tiny Forest-initiatieven. (report ID 3053, Wageningen Environmental Research). Wageningen Environmental Research.

Buijs AE, Mattijssen T, Smits M, van Dam R: <u>Burgers voor natuur :</u> <u>hoe burgers bijdragen aan een transitie naar een natuurinclusieve</u> <u>samenleving</u>. KB Paper Wageningen Environmental Research; 2019.

Kellogg Foundation. 2004. *Logic Model Development Guide*. Battle Creek, MI: W.K. Kellogg Foundation.

### Thanks to

IVN (in particular Maarten Bruns), Stichting de Noordzee and Marijke Dijkshoorn

#### Photography

R. de Bruijn\_Photography / Shutterstock.com (8), Shutterstock (1, 2, 3, 7, 9, 16, 17)

#### Design

Wageningen University & Research, Communication Services



© 2021 Wageningen Research. Dit werk is gelicentieerd onder de <u>Creative Commons CC-BY-NC licentie</u>.

The publisher has made every effort to trace the illustrations used. If your name has been omitted by mistake, please contact the Communication Services Department.

Would you like to know what Wageningen University & Research could do for you related to this tool? Please contact us via <u>arjen.buijs@wur.nl</u>

### Reading guide

### Introduction

For whom?

What can you do with it?

Getting started

Map the strategy

Practical examples

Template