



Note to the trainer: The training was developed by researchers from Wageningen University and Research and from the Indonesian Vegetable research Institute. Herman de Putter has more than 25 year experience working in tropical countries involved in training and research at small holder vegetable farms. Nikardi Gunadi

Witono Adiyoga has been working as an agro-economist for 35 years on vegetable crops

Deni Suharyono was field coordinator in research projects on sustainable management of cattle manure in Indonesia

Marion de Vries is researcher sustainable dairy production at Wageningen Livestock Research and led research projects on sustainable management of cattle manure in Indonesia

Foreword

Vegetables are increasingly recognized as an important component in food security and nutrition programs. Vegetables are a source of vitamins, minerals and fiber that are needed for health. Vegetables are generally cultivated intensively by small-scale farmers.



The high risk of crop failure and limited access to best practice information often encourage farmers to use inputs (e.g. fertilizers) excessively. This may not only have the consequences of causing economic inefficiency for farmers, but also pollution of the environment.

This module is designed to meet the needs of agricultural/animal husbandry extension workers and vegetable farmers regarding information on good practices on inorganic and organic fertilizer use. The module is prepared with the objectives of enabling trainees to (a) know the differences between various types of organic/manure fertilizers; (b) know the content of nutrients available in the soil;



5

Foreword

(c) know the required nutrients for plants, (d) understand the plant nutrients absorption; and (e) determine the right amount of organic and inorganic fertilizers as required by the plant. This module can be used as a material for either training of trainers (TOT) or training of farmers (TOF). Most of the materials were designed based on the results of NutRecycle project (research cooperation between Wageningen University Research, the Netherlands; Indonesian Vegetable Research Institute; and North Bandung Cattle Breeders Cooperative).

Hopefully, this module can be useful not only for farmers, but also for agricultural extension workers in developing sustainable vegetable farming in West Java.

Bandung, October 2021

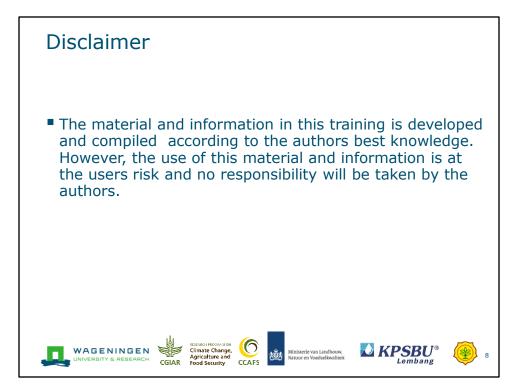
Kepala Dinas Ketahanan Pangan dan Peternakan Provinsi Jawa Barat,

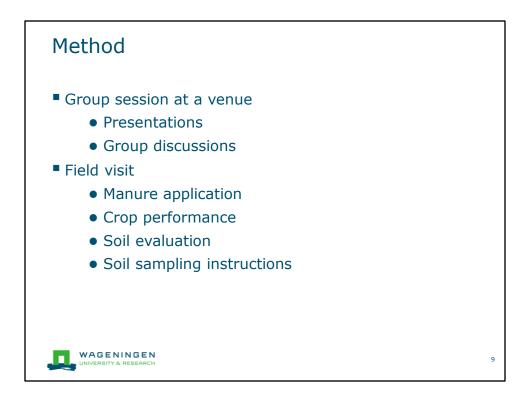
Ir. H. Jafar Ismail, MM.



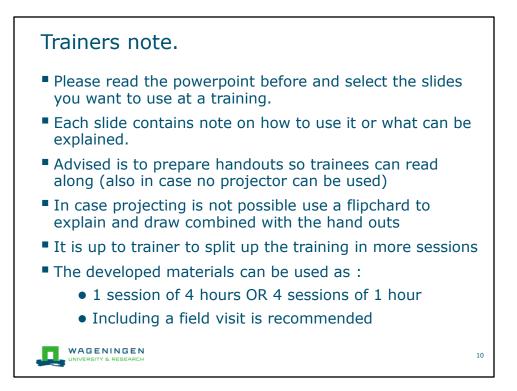






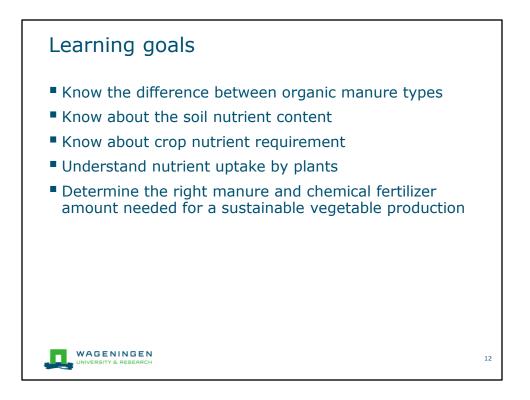


This is an internal note for the trainer





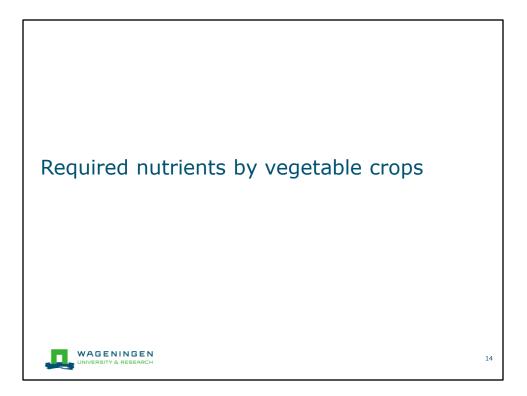
Based on the programme established by the trainer the programme need to be adjusted accordingly.



Next to the programme the trainer can inform the trainees would this training would like to achieve.



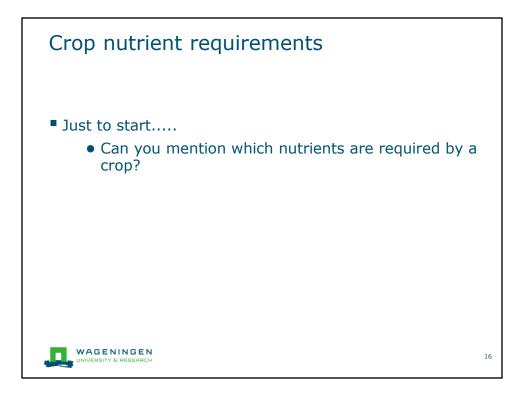
It depends on the trainer how to the introduction and welcome. Trainers can opt for different ways. One of them is shown here. Just simply ask everyone who he/she is and what they expect. Other questions can be added to this slide (or removed)



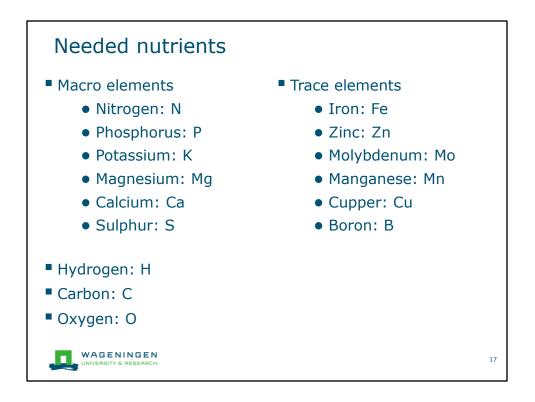
This is the start of a technical presentation. The aim of this is to let trainees realize that for a good / proper growth nutrients are required that are taken up by the crops.



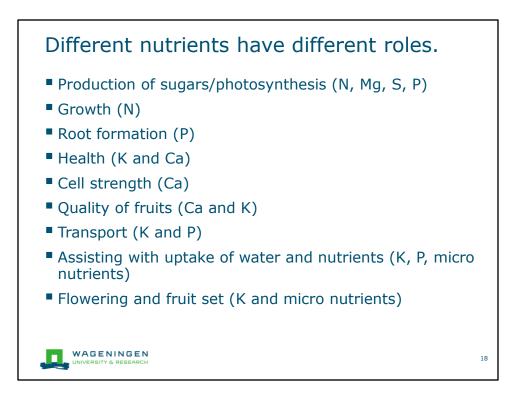
In our diet vegetables should take a large part, only rice ,chicken and spices are not enough for our health. Vegetables contain a lot of vitamins, minerals and fibres. To produce these healthy vegetables the crops must be able to take up nutrients from the soil. But when those nutrients are taken up by the crop and the crop is taken away from the field it will lead to a lower nutrient content in the soil. Before we are going to have a look at this let's first look at what nutrients are taken up and for what purpose.




This can be asked to the trainees, let's see how many different nutrients they can come up and at the same time start up discussion difference between nutrients that plants take up and fertilizers that contain nutrients




Here is a list of nutrients that plants need, H, C and O are supplied by water and air. Other nutrients have to be supplied to the plant from other sources. It also means that just adding one type of fertilizer is not sufficient. A farmer has to consider all the elements availability

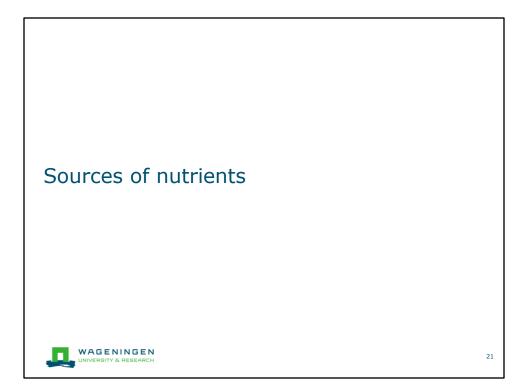


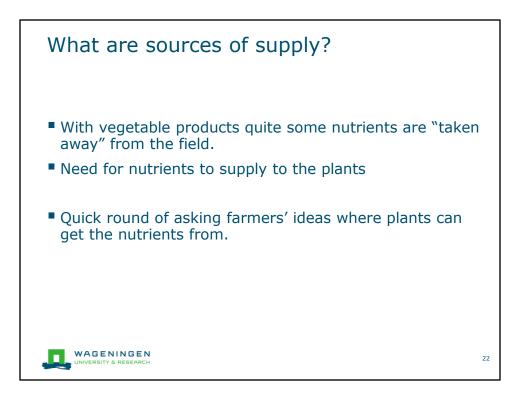
In crop production a vegetable requires many different nutrients. There are many processes in the crop growth and some examples of which nutrients are involved in different processes are shown here . Generally speaking macro nutrients such as nitrogen, phosphate and potassium are needed in large quantities while trace elements such as iron, boron and zinc are required in low quantities. Since ther are different nutrients needed for different processes it also means that they can not take over roles. If a nutrient is lacking another nutrient can not take over.



Nevertheless a crop needs them all at the right quantities, not excessive but also not too low. A lack of one specific nutrient can cause yield loss and it is important to add more of this one only while adding more of others will not improve the yield.



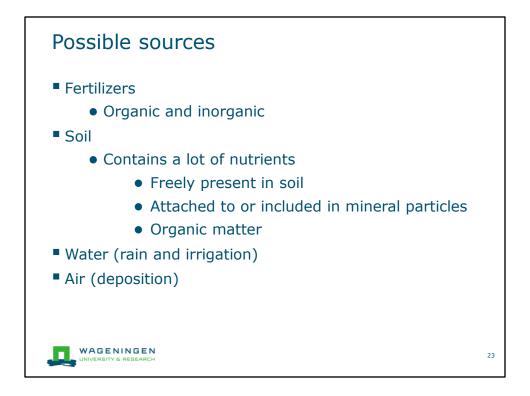




Now we have seen the need for a whole range of nutrients the next question is how to supply them. What can we do?

What can be used.

Note to trainer: To get an idea of the current knowledge level, ask the trainees first to list all kind of options. You can also write them down on a flipchart

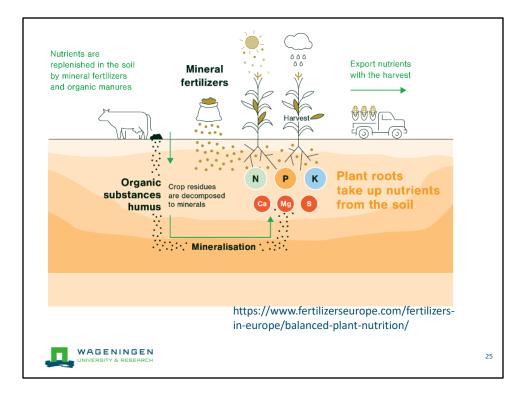


Note to trainer: After the trainees have listed down their ideas you can go through them and add from this slide if missing.

To summarize sources are: soil, water, air, fertilizers, they all contain nutrients. In the air a lot of sulphate and nitrates can be present, in the water phosphates and nitrates and the soil of course also a large stock of nutrients is present. However, differences between soils occur, clayey volcanic soils are richt while sandy soils are low in nutrient content. Also some red coloured clay soils can be low in nutrients. In case the soil is high in organic matter is contains more nutrients than soils low in organic matter. So it is important to maintain the organic matter content. Each season large quantiiteis of Org matter is decomposed and from there nutrients are released for plant uptake.

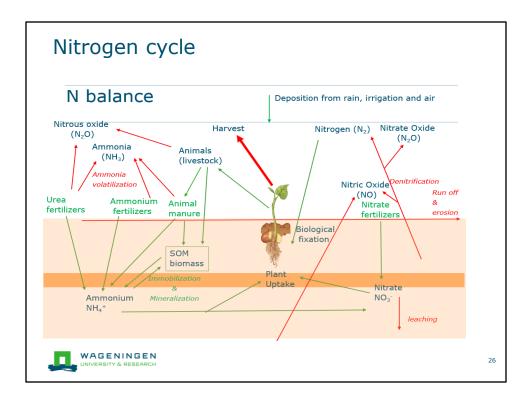
Organic fertilizers Chemical fertilizers	Harvested product
Chemical fertilizers	
	Volatilization losses
Crop debris	Leaching losses
Deposition	Erosion and run off losses

In fertilization we need to consider the balance between input and output. If the inputs are lower than the outputs it means a shortage and crops perform less. If the inputs are too high it means there are more nutrietns than the plant can consume and are wasted. Since the soil can not retain them forever there is a risk that they will leach out from the soil or are lost by other means like volatizations. By harvesting the crop and taking it away the most nutrients are removed.



In nutrient management to make sure crops get enough, not too much but also nut too low, we need to consider inputs and outputs. Inputs are mainly organic and chemical fertilizers but also nutrients can be deposited in fields from rain and air. Outputs are nutrients with harvested products, but also leaching, gaseous losses and erosion can make that nutrients are taken away from a field.

As a result soils can be a rich source of nutrients and since the soil and the soil moisture acts as store and transport of nutrients to the plant the soil fertility levels should be optimal.




Note to the trainer: this slide is not for all groups interesting to show, only trainees with an advanced level might understand this. In case the level is estimated not high better skip this slide.

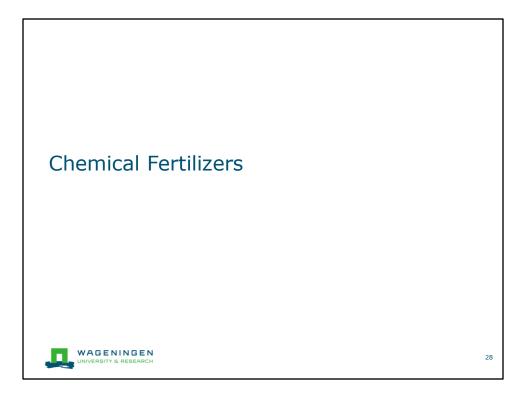
Green arrows are inputs, red are outputs

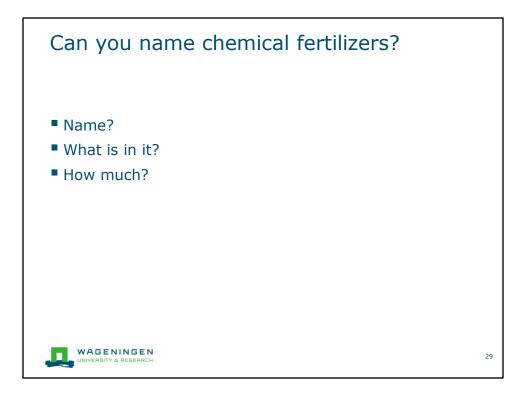
Inputs are fertilizers but in nitrogen there are different pathways, a vegetable crop prefers nitrates but many fertilizers supply ammonium. Ammonium and nitrate both have benefits and disadvantages.

Ammonium is less susceptible to leaching but volatilisation is a risk so it needs to be incorporated at application as also manure should be incorporated for this reason. Nitrate is not susceptible to volatilisation but it is to leaching, thus better not apply it in rainy periods.


Since ammonium and manure is converted in the soil by organisms it is important to keep the soil healthy. No excess pesticide use, proper irrigation and drainage to keep a good oxygen level and avoid too low soil pH.



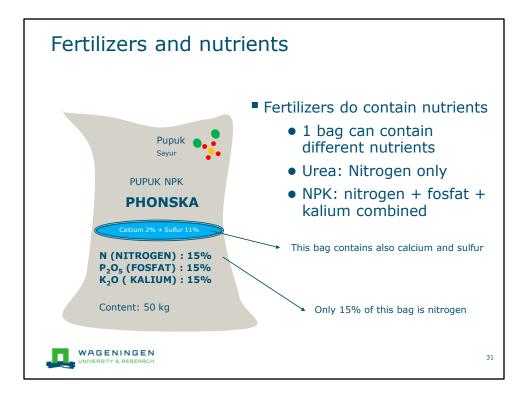




Note to trainer: Together with trainees try to make a list of fertilizers they use and try to determine to what extend the knowledge is there about what nutrients they contain and % of them



We just determined what kind of fertilizers are used and there are many of them, quite diverse, urea, AS, SP and all kind of mixes as NPK.

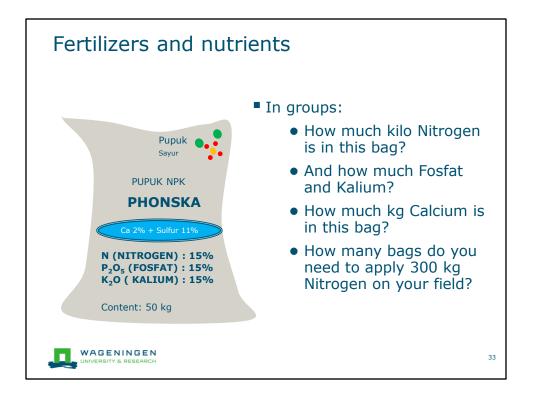


Note to trainer: based on the knowledge level you can explain more about this, or if the knowledge is already there this slide can be quickly summarised.

ertilizer	N %	P2O5 %	K2O %	S %	CaO %	MgO %
Ammonium sulphate	21	0	0	24		
Urea	46	0	0	0		
SP 36	0	36	0	11		
NPK Phonska	15	15	15	9		
NPK Mutiara	16	16	16			
KCL/MOP			60			
Calcium Nitrat	15.5				26	
Kalium Nitrat	13		46			
Magnesium Sulphate				13		16

Many fertilizers are available and they contain most often only a few nutrients but at high levels. Ammonium sulphate for instance contains only 21% nitrogen and 24% sulphate, the remainder of ZA is oxygen and hydrogen and has no fertilizer effect. Urea only contains nitrogen as nutrient while for the rest is contains hydrogen, oxygen and carbon.

When ammonium and urea fertilizers are used they also make the soils more acid. Opposite to those there are calcium and kalium nitrates that also contains nitrogen but as nitrates which makes that the soils become less acid.



Note to trainer: As an activity and to keep the trainees motivated you could do this, give this assignment and give the trainees 10 minutes to solve it. Answers:

Nitrogen is 15% of 50 kg = 7.5 kg. Same for fosfat and kalium Calcium is 2% so 2% of 50 kg = 1 kg of calcium in this bag 300 kg nitrogen is needed. 1 bag contains 7.5 kg nitrogen only 300 divided by 7.5 = 40 bags.



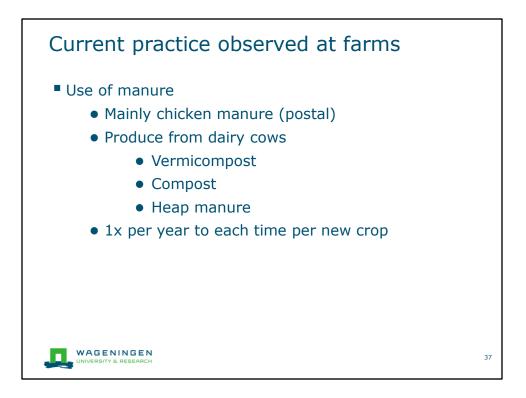


In this session information about current practises observed at some farms in the Lemban area will be shown and discussed



Note to trainer: with this assignment you can find out what the practice is at the trainees. This can be different and try to link the next info then also to their situation, compare.

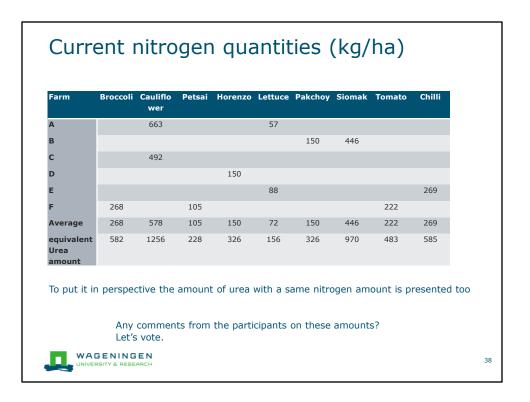
Besides with the response to the last question as a trainer you can determine the current awareness.



Based on surveys and tracking practices for half a year at 6 farms found was that almost all farmers apply organic material. The source is quite diverse but mainly postal is used and next to that dairy cow or cattle manure is used.

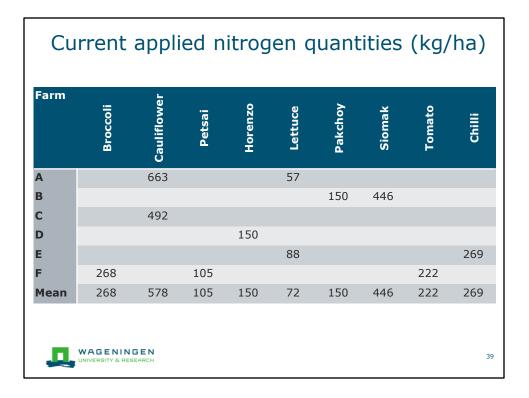
From dairy farms different products can be used, fresh, mixed, composted or vermicompost is all possible.

Also farmers are applying it every time when starting a new crop or limit it to 1x per year. Also only when plastic mulch need to be replaced manure is added.



Note to trainer: With these figures the idea is to check with trainees if they thin these amounts are high or not. The bottom row shows the nitrogen amount in terms of urea, so in broccoli about 12 bags of 50 kg was applied on 1 hectare. (58 gram urea per m2; as trainer you could convert these amounts to local field areas where 100 kg/ha = 10 g/m2), 1 Tumbak = 14 m2, so 100 kg/ha = 140 g/Tumbak. Multiply the KG/ha figure with 1.4 to get GRAM / tumbak.)

For voting it can be simple: ask first who thinks these quantities are optimal?, then who thinks they are too low? And who thinks they are too high? Raise your hand. Or use three coloured cards and hand them out, raise green when you think the amounts are optimal, raise red when they are too low, and blue when too high.



During the field activities we have tracked the fertilizer and manure use in vegetable crops at 6 farms for half a year. As an example Farmer A has applied a total of 663 kg/ha in cauliflower while farmer E has applied 88 kg/ha in lettuce.

Note to trainer: With these figures the idea is to check with trainees if they thin these amounts are high or not. The bottom row shows the nitrogen amount in terms of urea, so in broccoli about 12 bags of 50 kg was applied on 1 hectare. (58 gram urea per m2; as trainer you could convert these amounts to local field areas where 100 kg/ha = 10 g/m2), 1 Tumbak = 14 m2, so 100 kg/ha = 140 g/Tumbak. Multiply the KG/ha figure with 1.4 to get GRAM / tumbak.)

For voting it can be simple: ask first who thinks these quantities are optimal?, then who thinks they are too low? And who thinks they are too high? Raise your hand. Or use three coloured cards and hand them out, raise green when you think the amounts are optimal, raise red when they are too low, and blue when too high.

Conclusion of this slide is:


When considering that more or less crops require 200 to 300 kg/ha nitrogen as a rule of a thumb it looks like some crops received excessive nitrogen.

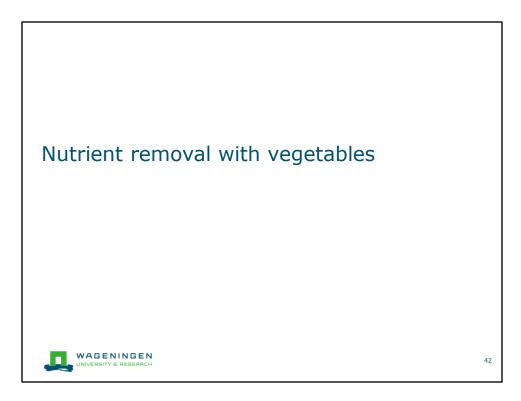
Farm	Costs (IDR/ha)	Manure (t/ha)	N	P ₂ O ₅	K ₂ O	CaO	MgO	S
Α	3,415,820	41.1	727	266	200	702	250	291
В	1,741,728	41.1	571	406	346	537	215	0
С	1,253,771	6.8	157	108	153	120	65	71
D	1,317,750	19.8	449	373	298	364	113	0
E	443,156	12.5	142	106	125	58	144	0
F	5,124,000	33.4	638	778	369	162	451	460
Average	2,216,038	25.8	447	340	249	324	207	137
						tol putri	ent quant	

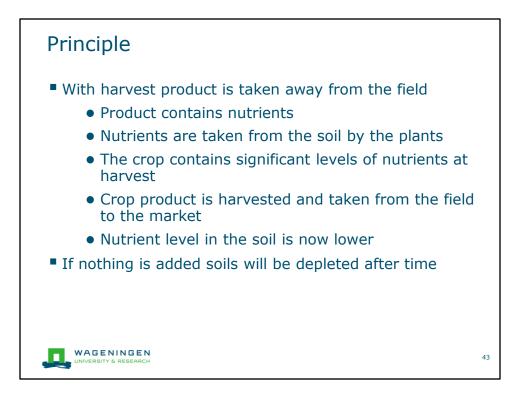
At a few selected farms where dairy manure products are used seen can be that in a period of half a year on average over 2 milj IDR is spend on nutrient supply. Between farms big differences from less than 0.5 to over 5 million. Does the amount of money spend on fertilizers surprises the trainees??

Manure use too differs a lot, 7 to over 40 t/.ha

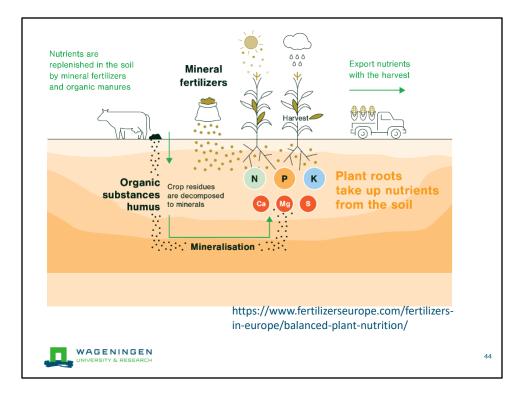
In combination with the use of chemical fertilizers the total nutrient supply in half a year for N, P, K etc was calculated. Of course the crop plan will give different amounts but variation is still quite high for especially N and P. Since veg crops are low P users the amount of applied P on average seems too high. The same is present for nitrogen which seems to high for a sustainable nutrient management







Key message, a major output of vegetables is the fruit, leaves or other plant part that is taken away. These parts are rich in nutrients that the plant has been taken from the soil. So each time when vegetables are grown and harvested and taken tot eh market nutrients are taken away from the field.



This picture was shown before but to get it right, nutrients are added and nutrients are removed, and this should be in line with each other.

Content of nutrients in crops of pilot						
farmers (g/	kg pr	oduc	t)			
Crop	N	Р	K	Ca	Mg	S
Broccoli	2.8	0.4	2.9	0.6	0.2	0.5
Cauliflower	2.6	0.4	2.4	0.8	0.1	0.3
Chinese cabbage	1.8	0.3	2.3	0.6	0.1	0.5
(Petsai)						
Horenzo	3.2	0.4	6.5	1.2	0.8	0.3
Lettuce	1.3	0.2	2.3	0.4	0.1	0.1
Pakchoy	1.3	0.3	2.7	0.7	0.1	0.4
Siomak	1.7	0.3	3.4	0.5	0.2	0.1
Tomato	0.3	0.1	1.4	0.1	0.1	0.1
Chilli (baby pepper)	4.7	0.6	4.4	0.6	0.2	0.5
Average	2.2	0.3	3.5	0.7	0.3	0.3
Rice white long	11.4	1.2	1.5			
Corn sweet raw	5.2	0.9	2.7			
Rice and sweet corn dat	ta from US	DA Food da	ita https	://fdc.nal.u	isda.gov/	
WAGENINGEN UNIVERSITY & RESEARCH		able crops demand	relative lov	ver in P tha	n staple cro	ops

Balances are about comparing nutrient inputs which are mainly by fertilizers and nutrient outputs which are mainly with the harvested product.

As an example 1 kg tomato contains only 0.3 gram nitrogen while Horenzo contains 3.2 g per kg product.

Note to trainer: in case you also want to discuss nutritional value, this slide can be used for that. N or nitrogen is the building block of protein and therefore higher rates means a higher protein level per kg. Meaning that Chili is higher in protein than other crops. However, the vegetable nitrogen level is still low compared to white rice grains with a N content of about 10.5 g/kg or twice as much.

In terms of healthy food, it seems that Horenzo is then supplying good amounts of N, P, K, Ca and Mg as compared to the other crops.

Still, this is only aspect of nutrition, next to the these nutrients there are other important ones like Iron and Zinc and of course all kinds of vitamins which can be much higher in fruiting crops than in leafy vegetables.

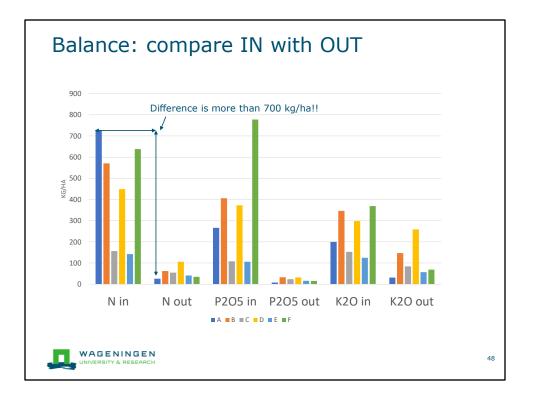
	Сгор	Yield (kg/ha)	
	Broccoli	7,655	
	Cauliflower	13,549	
	Chilli (Baby Pepper) (Intercropping With Tomato)	1,029	
	Chinese Cabbage (Petsai)	4,244	
	Horenzo	11,000	
	Lettuce	7,886	
	Lettuce (Intercropping With Chilli)	16,071	
	Pakchoy	18,500	
	Siomak	7,659	
	Tomato	18,327	
	Tomato (Intercropping With Chilli)	15,257	
Nutrier	nt Removal (kg/ha) = nutrient content (g per	· ka) x vield (ka per ha)	

To determine the output or outflow of nutrients with the crop it is important to know the yield level, the higher the yield and the higher the nutrient content per kg the higher the output.

A				_
	26	8	31	
В	62	33	147	
С	55	24	84	
D	106	32	259	
E	41	16	57	
F	35	15	69	
Average	54	21	108	
				_

In this table the output is shown based on yield multiplied by nutrient content. On average about 54 kg nitrogen is then taken away from the field, 21 kg P2O5 and 108 kg K2O.

Note to trainer: compare this now with the slide titled " current nitrogen quantities" shown before. Or ask the farmer if they can still recall that slide and figures what farmers apply, and ask them what their conclusion is. What do they think about the IN compared to the OUT of nitrogen quantities?



Note to trainer: after the discussion you might had at the previous slide this is the total overview of the balances that can be discussed with the trainees.

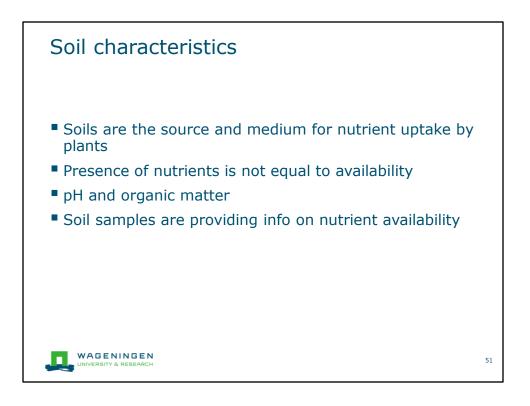
For each farm, A till F, a balance between nutrient inputs with fertilizers and nutrient outputs with crops was calculated. For nitrogen for instance one can see that the difference is more than 700 kg. But also at farm B, D and F the difference is quite high. At farms C and E the difference in N in and N out is not that large. For P and K also the balances are presented and for P also the differences are quite high while for K the differences are not than high.

It means that farmers should take more care about the N and P supply to make it more in line with the removal.

Current bala	ances (IN _{ferti}	_{lizers} minu	IS OUT _{crop})
Farm	Ν	P ₂ O ₅	K ₂ O
В	701 509	258 373	169 199
C D	102 343	84 341	69 39
F	101 603	90 763	68 300
Average	393	318	141
WAGENINGEN UNIVERSITY & RESEARCH			49

This is actually the same but than as table as the previous slide. The trainer is free to show this instead off the previous slide or add it to it.






At the start of the training Inputs of nutrients are listed and a major parameter is the soil.

However, not soils are the same and the soil characteristics make that nutrients are available or not.

Important parameters next to the content of nutrients in the soil is therefore the soil pH which can influence the availability and the presence of organic matter that can provide nutrients to the soil and to the plant.

Taking soil samples and having them analysed by a lab will thus provide valuable information




Fertile soils, especially rich in organic matter, contain a wide range of nutrients, that are needed by the crop. Nutrients in the soil however, can be fixed or attached to soil particles or are present in an organic form. To make the nutrients available to the plant they need to be freely present in soil moisture. In many cases soil processes are required for that and pH, moisture, temperature, and soil life have an impact on this. If not optimal the nutrients will not become available and therefore good care has to be taken of your soil. It is your capital.



Since soil is so valuable which can hardly be expressed in money what is the trainees opinion on their own field.

Note to trainer: please start a discussion and try to write down the responses and come to a conclusion with the trainees



After the soil sample is analysed a report is written by the lab with the results. As an example here you can find that the pH of the soil is 4.5, which is telling you that the soil is acid. The next step is indeed to interpret the results.

Note to trainer: With trainees you could discuss now how this can be organised and implemented.

Cost aspect is important of course. However, you can also explain to the trainees that it is not necessary to take a soil sample every season, once per 5 years is already sufficient..

Of course the bigger the field the more beneficial it will be. It will be relatively more expensive for a 10m2 plot than for a 10,000 m2 plot. For both field the investment is the same while the expected returns can be much higher for a big field. As an example:

On a small field. Yield of cabbage is 50 kg, sold for .50 euros per kg = 25 euro income. Fertilizer use is 5 kg urea. It costs 1 euro per kg so 5 euros. Total balance = 25 – 5 = 20 euro.

With fertilizer advice a sample is taken: 50 euros (which is already more than what you can earn). Fertilizer savings are maybe 1 kg = 1 euro which will not outweigh the costs of the sample. Higher yield is perhaps 10%? So income is 55 kg x 0.5 = 27.5 euro. Still not enough to compensate for the extra investment.

Big field. 50,000 kg cabbage = 25,000 euro. Fertilizer = 5,000 kg urea = 5,000 euro .

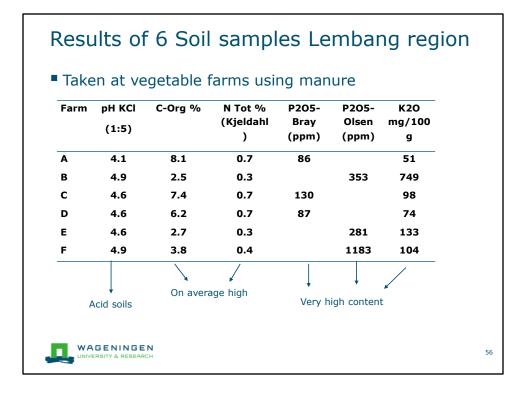
Balance = 20,000 euro.

Fertilizer advice wit sample = 50 euro. Savings on fertilizer = 10% less urea. = 500 euro. Here the savings already outweigh the costs.

	Sangat rendah	Rendah	Sedang	Tinggi	Sangat tinggi
C-org (%)	< 1	1 - 2	2 - 3	3 – 5	> 5
N – total (%)	< 0.1	0.1 - 0.2	0.2 – 0.5	0.5 – 0.75	> 0.75
P2O5 (Bray)	< 5	5 - 10	11 - 15	16 - 20	> 20
P2O5 (Olsen)	< 10	10 - 20	21 - 40	41 - 60	> 60
K2O (mg/100g)	< 5	5 - 16	17 - 24	25 - 40	> 40

Based on research and tests it is possible to check the soil on nutrient levels. To check the soil one can now take a sample and let it analyse by a soil lab. This lab will also give feedback on whether the found levels are optimum low or high.

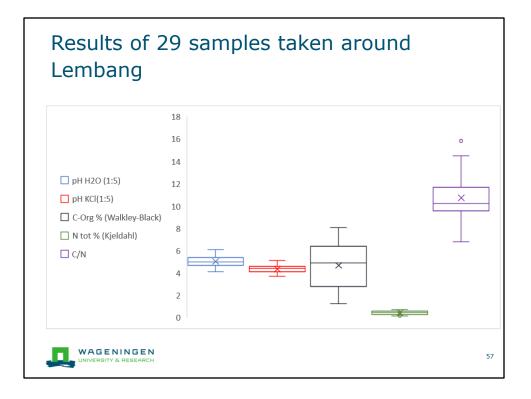
This table shows the criteria and is used to develop optimal fertilizer advices. When the soil results are in line with the figures shown in the red box a standard fertilizer advice will be advised to the farmer. In case the figure is lower than this more fertilizers will be advised and when higher lower fertilizer rates will be advised. To analyse the phosphate status of a soil the lab uses either Bray or Olsen. This depends on the acidity of the soil, if pH-H2O is lower than 5.5 Bray is used, otherwise Olsen. The principle of the methods is to simulate the availability of P to plants, and this differs with the pH of soil.



In the region at 29 fields samples were taken from the soil and analysed for soil fertility. This tables shows only the results of the pilot farmers we followed for half a year.

In general terms soils in the region around Lembang are acid, meaning that the uptake of fosfat can be limited. To improve fosfat uptake by plants one can add lime, but for this 1.5 to 3 t p[er hectare is required to have an effect. However, it takes about a month before the lime is effective in increasing pH. With lower amounts available it is better to concentrate the lime then in the plant holes, but realize that the pH will not be immediately high. For this purpose it is best to use very fine lime which reacts faster.

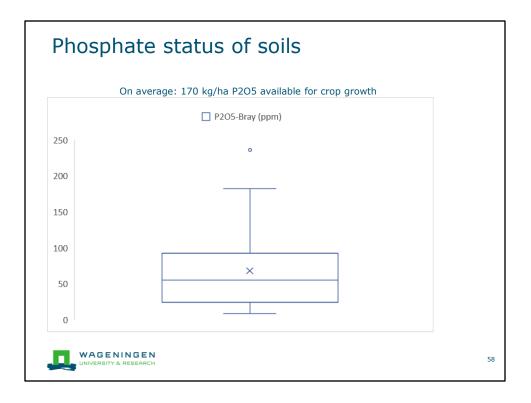
However, available fosfat, kalium and also nitrogen is quite high still and also the organic matter content of the soil is quite high. In terms of fertilizer advice this would mean that for those soils no high quantities of fertilizers are needed since the soil already contain a lot of nutrients.



In this graph you can see that most samples have a pH between 4.5 and 5.5 with some samples having even lower or a higher pH. pH H2O is determined with a different method than pH-KCL. This makes it that pH-KCl is lower, more or less a point, than the pH H2O. Both methods are good pH indicators but make sure to compare the same ones when evaluating acidity of different fields.

Organic matter of most fields is between 3 and 7%. This Org Mat % is quite high and excellent for vegetable growth. Some soils have a low Org matter and especially for those the use of cattle manure is recommended since it will increase the org matter. Even though the organic matter content is high the total N content is low, this might be due to fast mineralisation and leaching or uptake of the nitrogen from the organic matter.

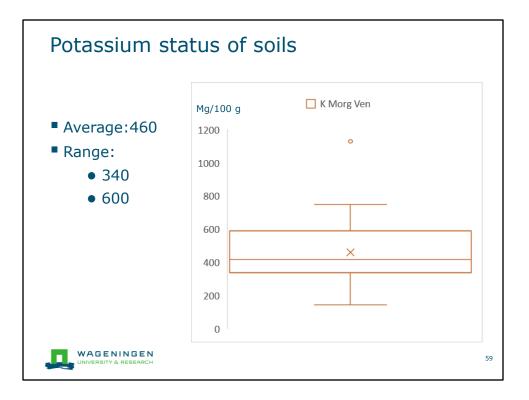
C/N ratio tells something about the quality of the organic matter in the soil. If it is very low it means the organic matter is a lot of green stuff/fresh leaves and will decompose quickly and not contribute a lot to stable long term organic matter., If it is very high it means it contains a lot of carbon that will decompose very slowly and will remain a long time in the soil but will not release a lot of nutrients to the crop since it is not decomposing fast. It will consume a lot of nutrients instead which can make less nutrients available to the crops. So with low C/N ration no need to add a lot of fertilizers but with high C/N it is.



For phosphate most soils have a content between 25 and 100 mg/1000 g soil with extremes to 250 mg, the average is around 70 ppm or 70 mg/kg soil.

This means that the soil contains quite sufficient amounts since the optimum level is between 11 and 15 ppm.

With 70 ppm it means that about 170 kg P2O5 is present, to make it more visible..... In case of SP36 this means a same amount as 475 kg SP 36 or 9 ½ bags of 50 kg SP36 per hectare is already in the soil for the crop.

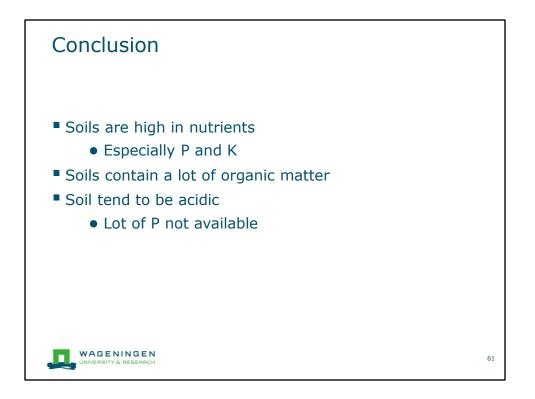


Most samples have a content between 340 and 600, with some lower and some higher. The average is 460 mg/100 g. Which is much higher than the optimum of 17 to 24 mg/100g.


With high K levels in the soil the risk is there that this will compete with uptake of calcium and magnesium leading to poor fruits. Blossom end rot can be a risk



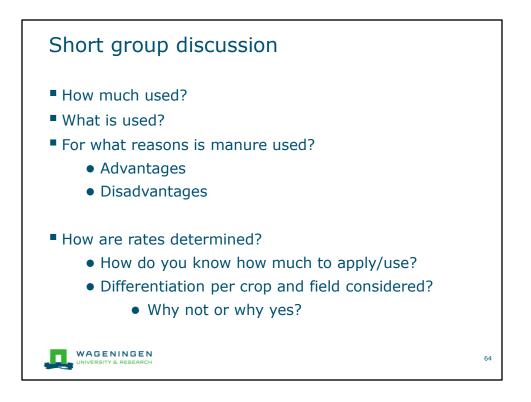
Ask the trainees if they have seen this and what they think it is and what is the cause. This is blossom end rot and is caused by disrupted calcium uptake. This can be because of low calcium levels but most often due to poor irrigation, high salt content / fertilizer content in the soil, too high urea or ammonium in the soil and too high levels of K that restrict Calcium uptake by the plant eventhough there is enough in the soil.



Soils are extremely rich in P, but due to acid (low pH) a lot of fosfat (P) is not available. Still available P is quite high and with liming even more P will become available. One aspect is that with adding nutrients using either chemical or organic fertilizers one should not apply too much anymore since it will increase the P and K content of the soil even more.



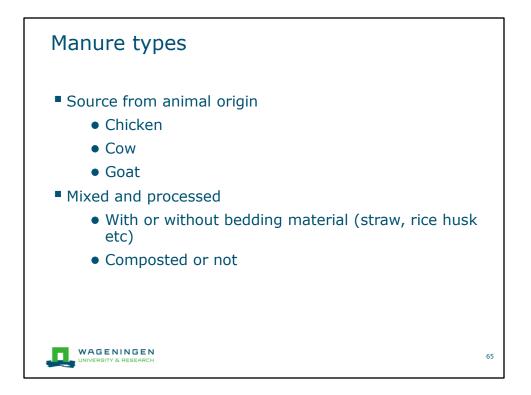




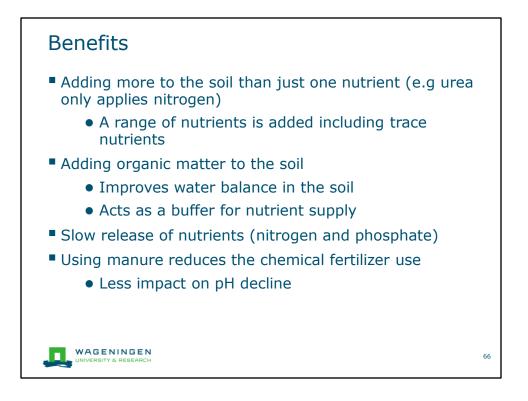
Note to trainer: this activity is to assess the situation at the trainees places.

How many of them apply manure, how often, why, which products etc, also how is it used.

Try to write answers down on a flipchart and summarise them and conclude with the group.

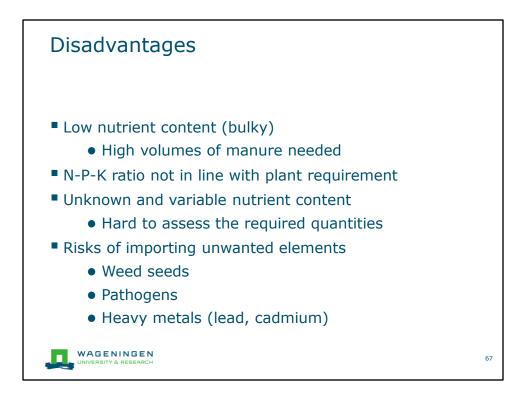


Next to chemical fertilizers organic fertilizers can be used. The origin is the animal that produces the manure but after that it is the management and processing of the manure how the final product is. Are the animal faeces mixed with bedding material or left over feed residues, is it kept dry to reduce the water content of the manure, is it composted or not, are mixes made with other manures or not. In the end for horticultural purposes the manure should be rich in nitrogen and potassium and not so much in fosfat since horticultural crops are low in fosfat need.



The use of manure in horticulture has several benefits. It adds a range of nutrients to the soil and the crop and not just one macro nutrient. Next to that it contributes to the organic matter in the soil which is positive since this has a positive impact on the gradual release of nutrients to the crop and it also retains a lot of water making it available to the plant in more drier periods.

By using manure a farmer is able to reduce the use of urea and ammonium sulphate and other chemical fertilizers. Since urea and ZA use will be reduced this will also have a positive effect on the soil pH. Manure has no or a low impact on the soil pH.



Unfortunately manure contains low percentages of nutrients and also the ratio of nitrogen fosfat and kalium are not in line with the crop need. High volumes are therefore needed and also to avoid pollution of the soil with one nutrient manure can not be applied more than the nutrient that has the lowest need by the plant. In most case it is then the fosfat requirement that sets a limit to the use of manure. Since manure contains relatively low percentages of nutrients like NPK high volumes are needed compared to higher concentrated chemical fertilisers. This requires more transport and labour. Also manure is a mix of nutrients and relatively more or same amounts of P and N are present. Since vegetables require significant less P than N a farmer can only apply manure until the P requirement is met. It will still lack N so this needs to be applied with chemical fertilizers or other sources. In case a farmer applies the manure till the N requirement is met it means very large amounts of P is applied that is not required by the plant. In that case the excess P can cause pollution of the environment.

Since the manure is an organic product and not manufactured the content of nutrients is not guaranteed and also it is variable. Even when obtaining it from the same farm the nutrient content of manure supplied today will be different from the one obtained a month ago. The best way would be to measure nutrient content each time.

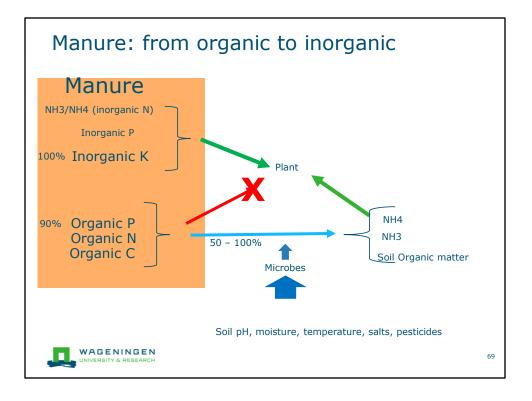
For horticulture it is important to use good quality manure since the crop could be otherwise contaminated by unwanted elements in the manure. When the manure producer is not taking care and is not professional the manure could contain a lot of weed seeds that will be added to the field, but also pathogens to the crop and to humans who will be the end used and presence of heavy metals can contaminate the field and lead to poisoning of the end consumer.

Typical content of manure types

Types	DM%	Ntot (%)	N-NH3	P (%)	K(%)	N-NH3 % in tot N
Dairy manure: manure heap (solid manure)	39.3	0.72	0.03	0.19	0.27	3.8
Diary manure: compost	42.4	0.85	0.03	0.33	0.43	3.7
Dairy manure: vermi-compost	35.1	0.80	0.03	0.41	0.38	4.2
Postal (broiler chicken manure with rice husks)	70.8	1.99	0.20	0.58	1.65	9.8
% based on wet weight of the m	anure pr	oduct				
WAGENINGEN UNIVERSITY & RESEARCH						68

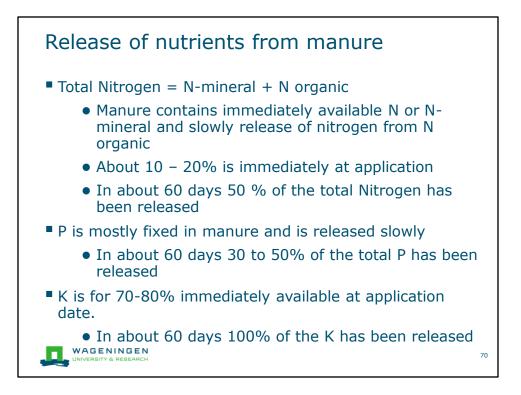
Based on samples taken in Indonesia this gives an idea of content,. The reason why dairy manure products are better for vegetable crops is the lower NH3% content. When this is high it means a lot of ammonia can be released at one time causing burning of crops. With cow manure this ratio is lower. It also means that with cow manure the organic N will supply a more steady supply.

Postal has higher P, N and K than dairy manure and is also drier seeing a higher Dry matter %



Manure is a complex fertilizer containing all kind of nutrients, the content is present mostly in an organic form for P and N and only a very small part is present as inorganic salts which are immediately available to plants. The organic nutrients first need to mineralise and for this microbes in the soil are needed. When applied to a crop it takes time to mineralise and the availability is depending on crop duration and how fast microbes can break down the organic stuff 50 to 100% of the organic nutrients. Microbe activity is the highest when soil moisture is not too low and not too high, the pH of the soil is neutral, the temperature is not too low and when the salt content and pesticide residues in the soil is low. The use of plastic mulch that creates a more moist and more higher temp of the soil will speed up the process of mineralisation.

Since nitrogen can be lost due to gas formation the manure is best to incorporate the manure in the soil.

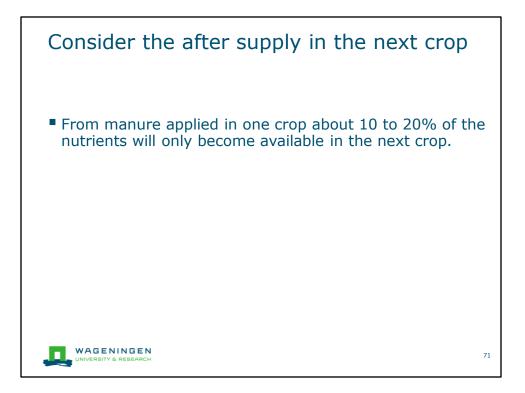


The decomposing process takes time and especially with short crop cycles not all nutrients from the manure can be used by a crop.

For nitrogen the ammonium part is immediately available but from the organic part about half to 70% depending on soil conditions will be available to a crop during 60 days. Also phosphate needs to be released due to decomposing processes and in about 60 days 30 to 50% is available.

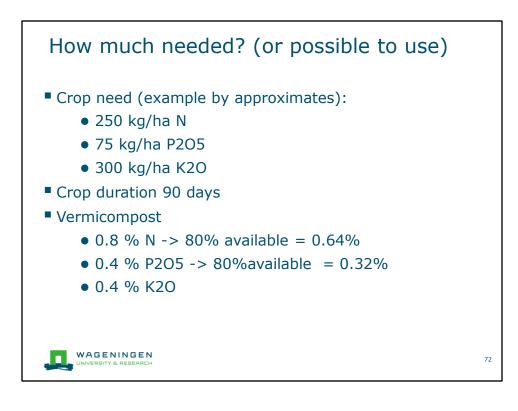
K is easy available and within 60 days all is available.

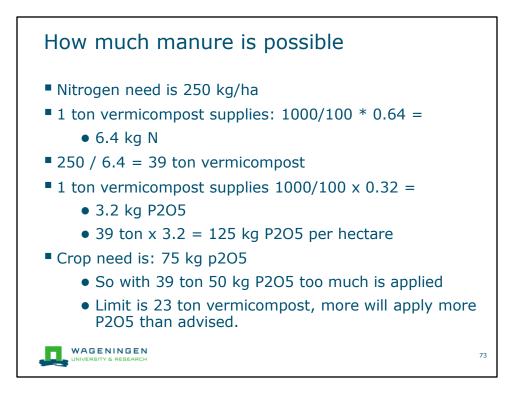
In case a farmers starts new with applying manure this needs to be taken into account, however, when a farmer applies every year manure this is not so essential to know since what is not released from the just applied manure will be available to the crop in the next growing season.



In case of manure use realize that not all nutrients will be used by the crop grown after the application of manure but will be used by the second crop or even the third crop.

Using manure is a long term effort.



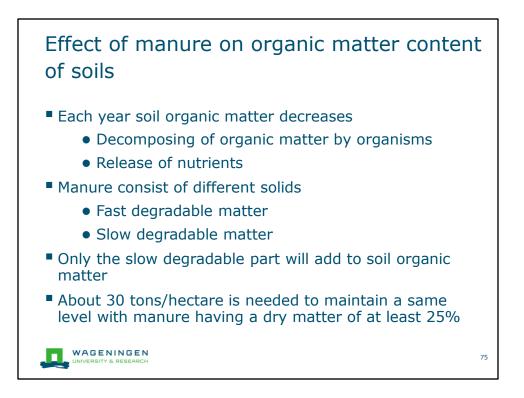


When applying manure one should consider limits for other nutrients, advised is not to apply more than for each of the NPK is advised. So in this example P2O5 is a limiting factor and not more than 23 ton should be advised then. It does mean that nitrogen requirement will not be covered by this so extra urea, potassium nitrate or ammonium sulphate should be added still

Example prices of manu	re
Product	IDR/kg
Compost/heap manure 1:5	300 - 850
Heap compost	100 - 150
Postal	350 - 1,000
Vermicompost	350 - 1,000
Per hectare about 5 to 10 ton i Example: 10 t/ha vermicompost at 500 IDR	
UNIVERSITY & RESEARCH	74

It is not easy to put a value on manure, since it contains many other nutrients and is a good source of organic matter. Besides it has a positive effect on the soil characteristics.


Costs of manure are shown in the table.



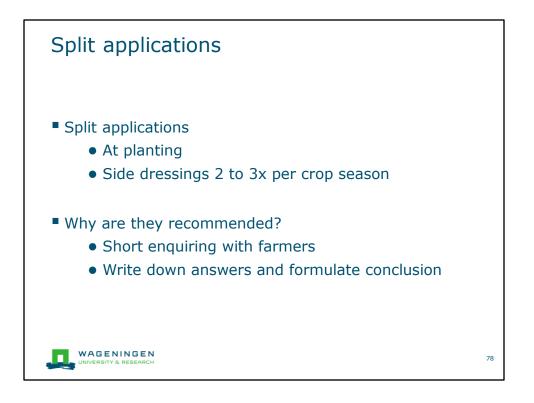
Next to supplying nutrients the use of manure has a positive impact on soil organic matter. Each season part of the soil organic matter decomposes thus it will decrease. But this decomposing is needed to release nutrients. Manure contains different types of dry matter, part is fast degradable and part is slow degradable. The slow degradable part contributes to the soil organic matter and will turn into the more stable humus.

To keep the organic matter at its level about 30 ton per hectare manure is needed with a dry matter content of at least 25%.

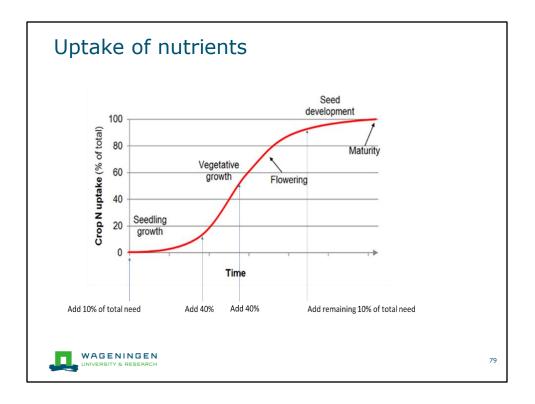
However, to determine the rate of manure that can be applied to a field a farmers should consider the nutrient content as well in order not to apply too much where nutrient levels in the soil will be extremely high and can leach out.







Conclusion is that crops require a total quantity but can not take up this all at once at one time. So when 100 kg nitrogen is added the plant takes up only 1kg per day, leaving the rest in the soil until the next day and so on. The longer nitrogen is left in the soil the more can be lost due to rain or volatilisation or uptake by other organisms. More splits will result in less losses.

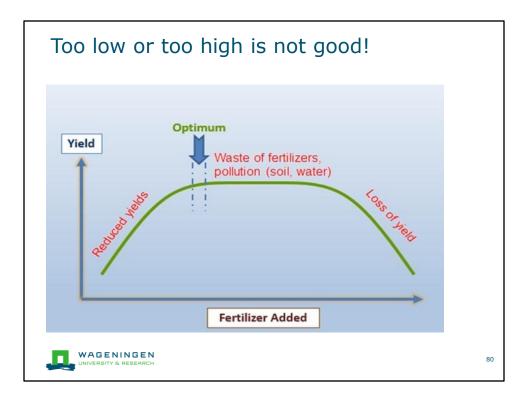


Not discussed yet and also not included in the recommendations is the timing of fertilizer splits.

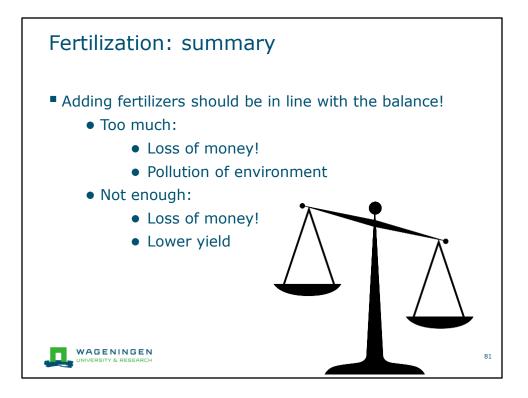
More or less a crop takes up nutrients at different rates over the season. During the first weeks the uptake is slow, while during the vegetative growth and start of flowering a lot is taken up.

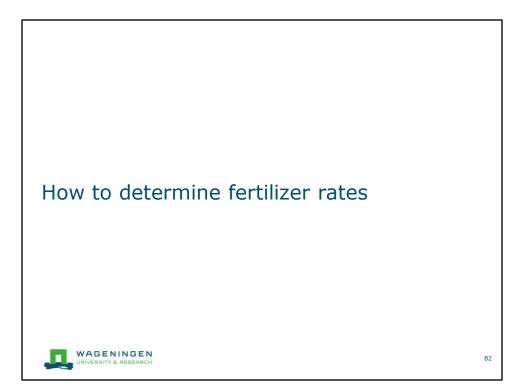
When looking at this it is therefore important not to apply a lot of nutrients at planting or sowing since a lot will be idle and can be lost. Also towards harvest it is not recommended to apply high volumes anymore.

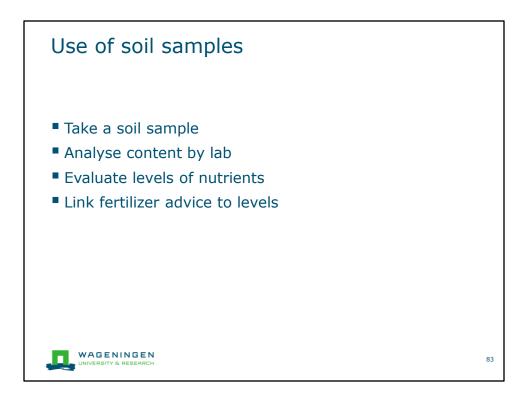
Practical it will mean that organic dairy manure will be applied before planting and application of plastic mulch. It is important to incorporate the manure in the soil. Otherwise a lot of nitrogen can be lost since during the decomposing of the manure ammonium gas will be formed that will enter the air. At later dates chemical fertilizers containing nitrogen and kalium can be applied then,.



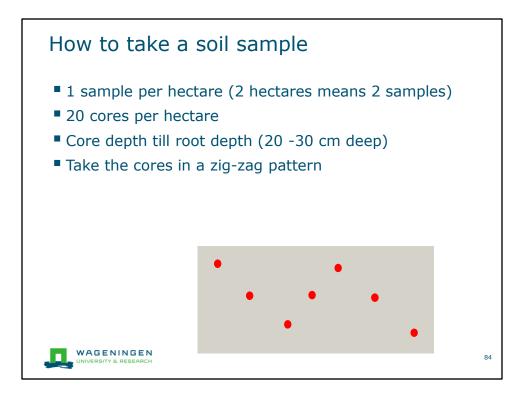
The recommendation is based on the optimum, where is the yield and the profit the best, so not immediately on nutrient balance. However, also with this approach low use of fertilisers will result in reduced yield while too much will result in waste and pollution. Excessive use can even result in loss of yield since too high content of salts in the soil can reduce water uptake.





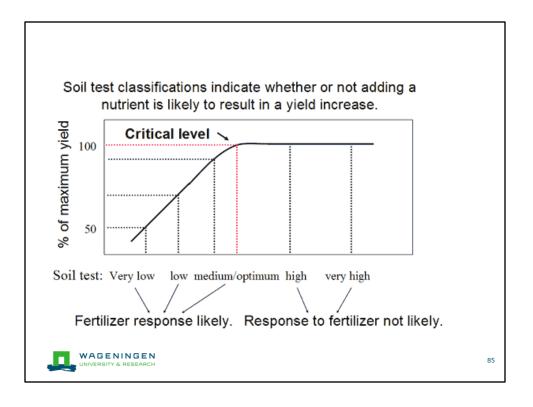


In this session explained will be how to take a soil sample and how to establish advises and give some advice examples



A lab is able to analyuse soil and will return a result. However, considered should be that accurate sampling is needed. One hectare contains 1,200,000 kg soil and only 1 gram in the end is analysed. From a field 500 gram is taken so the lab is able to take out a sample from there. It is essential than that the final 1 gram is representative for the field.

Advised is to take only samples form the beds where crops are grown and from the rootzone, nutrients below the rootzone are not available to the roots and will give false results when sampling is done below the rootzone. In many countries a depth of 0-30 cm is recommended but when felt that tha roots are not penetrating the zone lower than 20 cm than advised is to take a sample till 20 cm only. Roots can be limited in growth due to waterlogging or hardpans.



Note for trainer: in case trainees are curious to know how recommendations are developed this figure can be used.

When soil levels are low yield is low and adding fertilizers will show a response. If the soil status is high adding more fertilizers will not increase yield.

At high status one can still apply fertilizers to maintain the level that will otherwise drop.

With the lab result an evaluation fertilizer rates are determined that will contribute to the crop performance. When the levels are low or very lo, adding nutrients by fertilizers or manure will increase yield. At high levels adding will not automatically result in yield increase but will make that the soil fertility status is kept at a same level for the future.

At very high levels adding nutrients can even result in negative results where yield can drop due to excess salts. Nutrients are salt.

Ivegri develops	recommendations	per crop
-----------------	-----------------	----------

Fertilizer (Urea, SP-36 and KCI) doses based on nutrient status (low-L, medium-M and high-H) for Cabbage grown in Andisol.

Nutrient	t status		Sing	e Fertilizer		Compound F	ertilizer	
Phosphorus	Potassium	ZA	Urea	SP-36	KCI	NPK 15-10-12	ZA	
			kg/ha				/ha	
	L	100	150	225	150	525	100	
L	М	100	150	225	100	525	100	
	Н	100	150	225	75	525	100	
	L	100	150	185	150	450	100	
M	М	100	150	185	100	450	100	
	Н	100	150	185	75	450	100	
	L	100	150	150	150	350	100	
Н	М	100	150	150	100	350	100	
	Н	100	150	150	75	350	100	
	NINGEN Y& RESEARCH							

Based on soil sample info recommendations can thus be developed. With the evaluation of P and K at low, medium or high levels for soils around Lembang different recommendations per crop are given since crop requirements are also different, one crop needs more nitrogen while the other one needs more kalium. Either use the single fertilizers or the compound NPK with ZA.

Nutrient	status		Single	Fertilizer		Compound	Fertilizer
Phosphorus	Potassium	ZA	Urea	NPK 15-10-12	ZA		
			kç	g/ha		kg/h	a
	L	150	130	165	185	400	150
L	М	150	130	165	165	400	150
	Н	150	130	165	150	400	150
	L	150	130	150	185	350	150
Μ	М	150	130	150	165	350	150
	Н	150	130	150	150	350	150
	L	150	130	130	185	300	150
н	М	150	130	130	165	300	150
	н	150	130	130	150	300	150

These recommendations are for chemical fertilizers only, however, we can simply substitute these with manure and add chemicals complementary to them

Nutrien	t status		Singl	e Fertilizer		Compoun	d Fertilizer
Phosphorus	Potassium	ZA	Urea	SP-36	KCI	NPK 15-10-12	ZA
				kg/ha	kg,	/ha	
	L	185	200	525	300	1200	185
L	М	185	200	525	250	975	185
	Н	185	200	525	185	750	185
	L	185	200	450	300	1200	185
М	М	185	200	450	250	975	185
	Н	185	200	450	185	750	185
	L	185	200	400	300	1200	185
Н	М	185	200	400	250	975	185
	Н	185	200	400	185	750	185

Potato is a heavy feeder on potassium and phosphate and thus more is advised.

Recomm dairy ma	nendation wit anure	th Vern	nicomp	ost fror	n
	Vermi Compost t/ha	Urea Kg/ha	SP36 Kg/ha	KCl Kg/ha	
hot pepper	10	144	0	92	
shallot	10	195	44	152	
cabbage	10	141	8	27	
potato	15	203	194	141	
WAGENIN UNIVERSITY & RE	GEN Search				89

This table provides recommendations when using vermicompost which replaces the chemicals as much as possible. Base is the recommendation formulated by Ivegri for single fertilizers use at high P and medium K soil status.

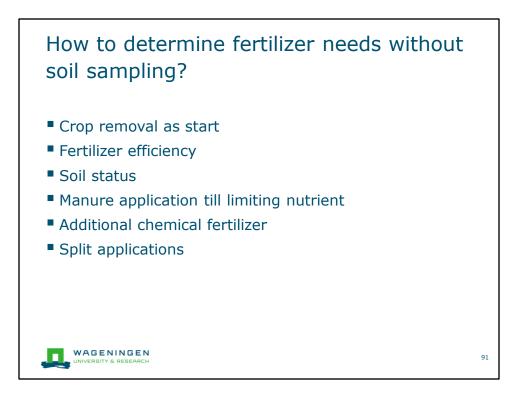
In terms of soil pH a consideration may be still to use ammonium sulphate which ahs a lower acidifying effect than urea or even better is to use Kaliumnitrat which will increase the soil pH on the long term. However, the cost aspect could be a consideration although on the long run the higher cost of this fertilizer will generate more money due to a better crop performance.

Since soil pH is low it is advised anyway to apply lime to increase the pH.

Recommendation with compost from dairy manure (cow + chicken mix)

	Compost t/ha	Urea kg/ha	SP36 kg/ha	KCl kg/ha
hot pepper	10	140	16	84
shallot	10	191	73	144
cabbage	10	138	37	19
potato	15	203	81	57






This needs some calculation and is therefore nor easy for trainees, but the principle is that for this the data collected from crop samples and the overall assessment of nutrient status is estimated. Also default figures are applied to compensate losses, or efficiency %. Not all fertilizers will be taken up, some will remain in the soil or will be fixed and not available anymore.

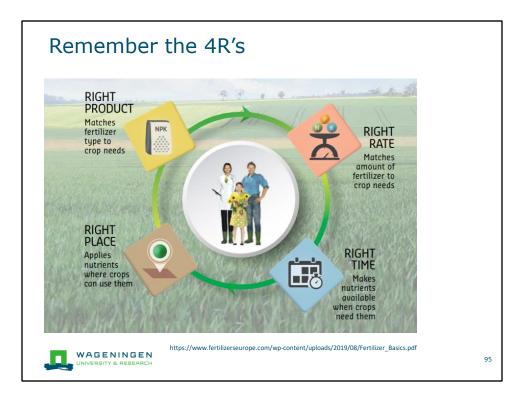
	ndation wit Nutrient ba		nicompost
	Vermicompost	<u>U</u> rea	KCI
Broccoli	5	40	11
cauliflower	5	98	34
chilli	5	0	0
chinese cabbage	5	0	0
horenzo	5	119	153
lettuce	5	0	8
pakchoy	5	73	86
siomak	5	21	23
tomato	5	44	16
			92

When considering the nutrient balances where inputs with fertilizers will not exceed the outputs with the crop plus compensating for losses the recommendations are significant lower. However, one should take into account that for this only a limited number of samples was taken. To optimize this more it is recommended to follow up with more crop samples and soil samples.

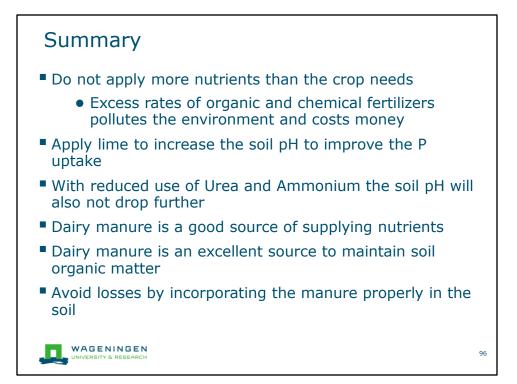
Recommendation with Compost use								
	Compost	<u>U</u> rea	KCI					
Broccoli	5	36	5					
cauliflower	5	94	37					
chilli	5	0	0					
chinese cabbage	5	0	0					
horenzo	5	116	147					
lettuce	5	0	0					
pakchoy	5	71	79					
siomak	5	19	17					
tomato	5	39	10					
UNIVERSITY & RESEARCH				93				

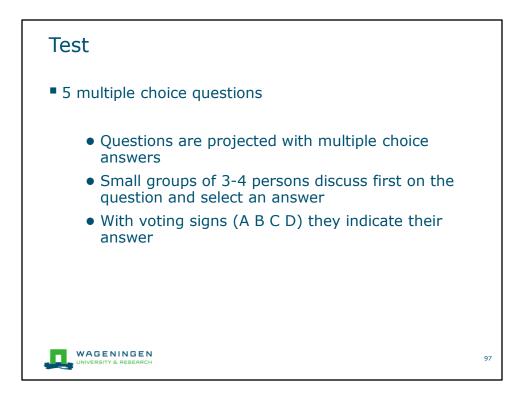
This is the same but then with compost instead of vermicompost





In fertilization it is important to consider the 4R's. Make sure to apply the right product (manure of good quality plus chemical) at the right time (when the crop need it) at the right place (near plant / in the root zone) and right rate (do not overapply, this will result in loss of money and pollution)





Note to trainer: Beforehand prepare for each group four cardboards with A, B, C. or D written on it

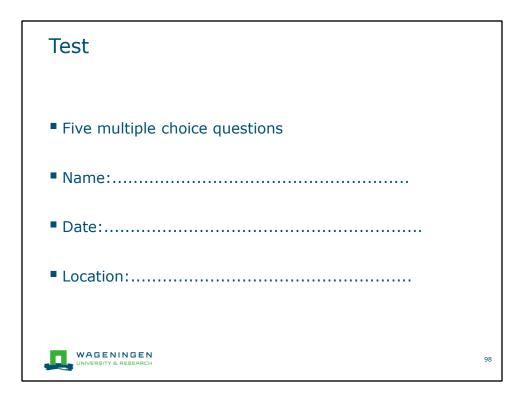
In case a screen and projector are available you can project the next questions on screen and ask participants to show their answer.

It is nice doing this by grouping trainees in groups of 3-4 persons, after showing the question they have 1 minute time first to discuss in their group which answer it should be.

Once the trainer states: Please raise your answer" all groups have to put up their answer simultaneously.

Based on the answers you can make it interactive by asking groups why they have chosen a certain answer, can they explain it to the others.

In case you want to make it more competitive you can write the group names on a flipchart and when the group has provided a correct answer a point is awarded. After 5 qstns a winner can be appointed. Try to organize also small gifts for the winners (and also prepare to have a shared winners)

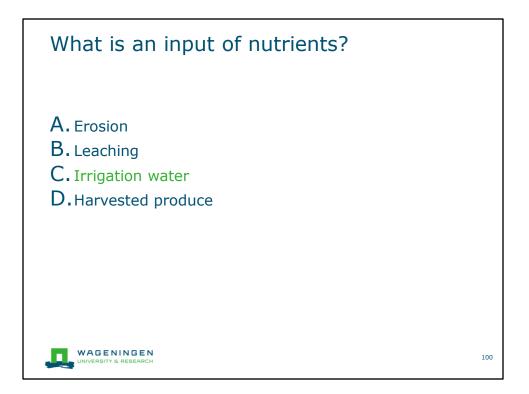


In case you would like to have an individual test, please use the separate booklet with test and evaluation form that can be handed out to the trainees.

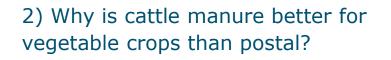
1) What is an input of nutrients?

- A. Erosion
- B. Leaching
- C. Irrigation water
- D.Harvested produce





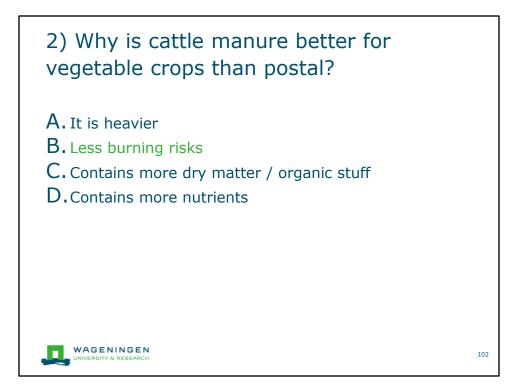
The slides with the answers are hidden. When the trainer wants to go through the answers with the trainees/participants he/she needs to unhide them.



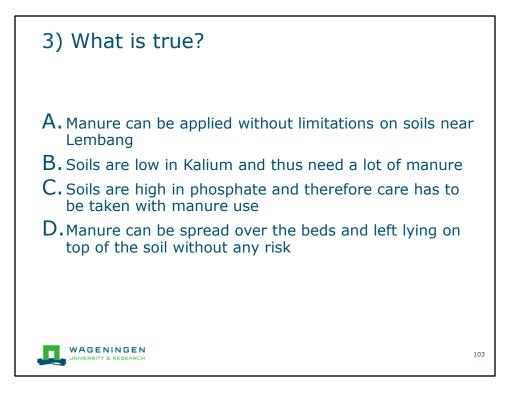
A. It is heavier

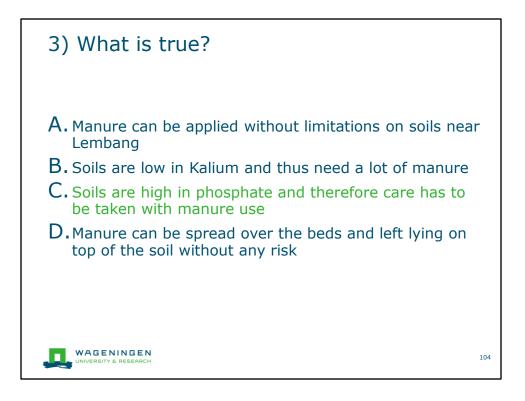
- B. Less burning risks
- C. Contains more dry matter / organic stuff
- D. Contains more nutrients





In most cases cattle manure contains more water and is heavier to transport which is a nuisance but has no effect on vegetable crops. In most case the cattle manure has lower orgasnicmatter content and less nutrients. It is especially a good product since nitrogen is released in a gradually way leading to less burning risks and also a more steady qualitative growth of the plant.





Soils are relatively high in nutrients and thus manure can not applied at very high amounts since it will add more phosphate to the soil. Soils are also high in K. So there are limitations.

Advised is also to incorporate manure in the soil since otherwise a lot of nitrogen can be lost due to volatilisation.

4) What is not true?

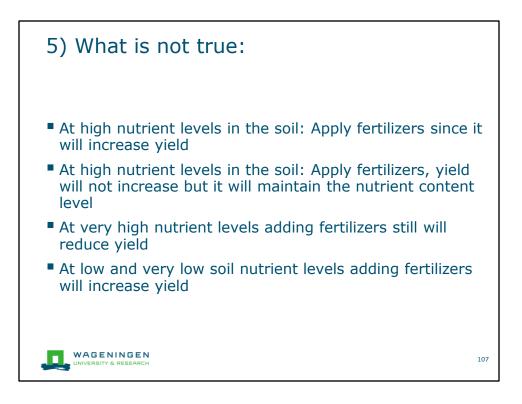
- A. Manure contains a wide range of nutrients
- B. Manure has a positive impact on soil organic matter
- C. Content of nutrients in manure is always the same
- D. Manure improves soil fertility

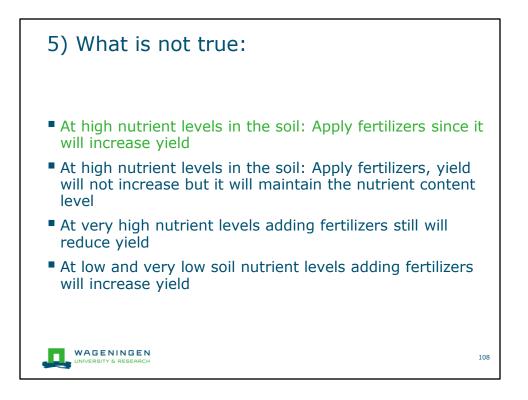


4) What is not true?

- A. Manure contains a wide range of nutrients
- B. Manure has a positive impact on soil organic matter
- **C.** Content of nutrients in manure is always the same
- D. Manure improves soil fertility







At high levels most likely adding fertilizers will not show an effect, but is needed to supplement the nutrients that are removed to maintain the current soil fertility level. At very high levels adding fertilizers will cost money and can reduce yield levels, it will also lead to pollution





Note to the trainer: At the end of the training this template needs to be printed. Please note that the name and the location and date need to be added still!

Evaluation form (please thick the relevant box per question)

	Not good	Neutral	Very good
Content of training			
Usability of information for own farm			
Performance of trainer			
Organisation of the training			
Other comments:			
UNIVERSITY & RESEARCH Training date:	Loca	tion:	

